



Systematic Review Plyometric Jump Training Exercise Optimization for Maximizing Human Performance: A Systematic Scoping Review and Identification of Gaps in the Existing Literature

Ekaitz Dudagoitia Barrio ¹, Rohit K. Thapa ², Francisca Villanueva-Flores ³, Igor Garcia-Atutxa ⁴, Asier Santibañez-Gutierrez ⁵, Julen Fernández-Landa ⁶ and Rodrigo Ramirez-Campillo ^{7,*}

- ¹ Faculty of Sports Sciences, University of Murcia, 30100 Murcia, Spain; ekaitz10@icloud.com
- ² Symbiosis School of Sports Sciences, Symbiosis International (Deemed University), Pune 412115, India; rohitthapa04@gmail.com
- ³ Tecnologico de Monterrey, Escuela Nacional de Medicina y Ciencias de la Salud, Avenida Heroico Colegio Militar 4700, Nombre de Dios, Chihuahua 31300, Mexico; francisca.villanueva@tec.mx
- ⁴ Máster en Bioinformática y Bioestadística, Universitat Oberta de Catalunya, Rambla del Poblenou 156, 08018 Barcelona, Spain; igarcia8@uoc.edu
- ⁵ Department of Physical Education and Sports, University of the Basque Country, 48940 Bilbao, Spain; asi_santi_10@hotmail.com
- ⁶ Health, Physical Activity and Sports Science Laboratory, Department of Physical Activity and Sports, Faculty of Education and Sport, University of Deusto, 48007 Bilbo, Spain; julenfdl@hotmail.com
- ⁷ Exercise and Rehabilitation Sciences Institute, School of Physical Therapy, Faculty of Rehabilitation Sciences, Universidad Andres Bello, Santiago 7591538, Chile
- Correspondence: rodrigo.ramirez@unab.cl

Abstract: Background: Plyometric jump training (PJT) encompasses a range of different exercises that may offer advantages over other training methods to improve human physical capabilities (HPC). However, no systematic scoping review has analyzed either the role of the type of PJT exercise as an independent prescription variable or the gaps in the literature regarding PJT exercises to maximize HPC. Objective: This systematic scoping review aims to summarize the published scientific literature and its gaps related to HPC adaptations (e.g., jumping) to PJT, focusing on the role of the type of PJT exercise as an independent prescription variable. Methods: Computerized literature searches were conducted in the PubMed, Web of Science, and SCOPUS electronic databases. Design (PICOS) framework: (P) Healthy participants of any age, sex, fitness level, or sports background; (I) Chronic interventions exclusively using any form of PJT exercise type (e.g., vertical, unilateral). Multimodal interventions (e.g., PJT + heavy load resistance training) will be considered only if studies included two experimental groups under the same multimodal intervention, with the only difference between groups being the type of PJT exercise. (C) Comparators include PJT exercises with different modes (e.g., vertical vs. horizontal; vertical vs. horizontal combined with vertical); (O) Considered outcomes (but not limited to): physiological, biomechanical, biochemical, psychological, performancerelated outcomes/adaptations, or data on injury risk (from prevention-focused studies); (S) Singleor multi-arm, randomized (parallel, crossover, cluster, other) or non-randomized. Results: Through database searching, 10,546 records were initially identified, and 69 studies (154 study groups) were included in the qualitative synthesis. The DJ (counter, bounce, weighted, and modified) was the most studied type of jump, included in 43 study groups, followed by the CMJ (standard CMJ or modified) in 19 study groups, and the SJ (standard SJ or modified) in 17 study groups. Strength and vertical jump were the most analyzed HPC outcomes in 38 and 54 studies, respectively. The effects of vertical PJT versus horizontal PJT on different HPC were compared in 21 studies. The effects of bounce DJ versus counter DJ (or DJ from different box heights) on different HPC were compared in 26 studies. Conclusions: Although 69 studies analyzed the effects of PJT exercise type on different HPC, several gaps were identified in the literature. Indeed, the potential effect of the PJT exercise type on a considerable number of HPC outcomes (e.g., aerobic capacity, flexibility, asymmetries) are virtually unexplored. Future studies are needed, including greater number of



Citation: Barrio, E.D.; Thapa, R.K.; Villanueva-Flores, F.; Garcia-Atutxa, I.; Santibañez-Gutierrez, A.; Fernández-Landa, J.; Ramirez-Campillo, R. Plyometric Jump Training Exercise Optimization for Maximizing Human Performance: A Systematic Scoping Review and Identification of Gaps in the Existing Literature. *Sports* **2023**, *11*, 150. https://doi.org/10.3390/ sports11080150

Academic Editor: Gregory C. Bogdanis

Received: 22 June 2023 Revised: 28 July 2023 Accepted: 3 August 2023 Published: 9 August 2023



Copyright: © 2023 by the authors. Licensee MDPI, Basel, Switzerland. This article is an open access article distributed under the terms and conditions of the Creative Commons Attribution (CC BY) license (https:// creativecommons.org/licenses/by/ 4.0/). participants, particularly in groups of females, senior athletes, and youths according to maturity. Moreover, long-term (e.g., >12 weeks) PJT interventions are needed

Keywords: human physical conditioning; exercise; muscle strength; athletic performance; musculoskeletal and neural physiological phenomena

1. Introduction

Different resistance training methods have been reported to improve human physical capabilities (HPC) [1,2]. Plyometric jump training (PJT) can offer some advantages over other training methods (e.g., traditional resistance training), offering equal (or even more) effectiveness for the improvement of several HPC (e.g., jumping, sprinting) [3,4]. Indeed, unlike traditional resistance training, the ballistic nature of PJT allows the avoidance of deceleration towards the end of a given movement (e.g., terminal hip and knee extension [5,6]), which might additionally contribute to the transference of adaptations to HPC and sport-specific performance [7–9]. Furthermore, PJT may be inexpensive compared to other resistance training methods, requiring little or no equipment, usually involving drills with the body mass used as resistance [10]. Additionally, PJT may be conducted in a relatively small physical space, which may be an essential advantage during specific scenarios (e.g., encountering pandemic restrictions) where participants may be forced to train at their homes [11]. Moreover, PJT may be considered more fun than other training methods (e.g., flexibility, endurance), particularly among youths [12]. Furthermore, PJT may reduce the risk of injury [13,14] and be adapted for successful rehabilitation programs [15]. In addition, PJT can mimic the specific short-duration high-intensity actions of sports, potentially increasing the transference effect between PJT exercises and sportspecific performance [7–9]. Indeed, PJT has demonstrated a favorable impact on a myriad of athletes' physical capabilities, such as jumping, linear running sprinting speed, agility, change of direction speed (CODS), repeated sprint ability (RSA) with and without CODS, short-term endurance (e.g., up to 60 s), long-term endurance (e.g., the Yo-Yo test), maximal strength, balance, sport-specific performance (e.g., kicking speed), range of motion, and coordination, among others [16].

A PJT program compasses a range of exercises that involve high rates of force development and are performed with a variety of ground contact times, ranging from briefer contacts (<250 ms plyometric or fast stretch-shortening cycle [SSC]) [15] as observed during rapid hopping (<200 ms) [17] or hurdle jumps [18] to longer contacts as observed during depth jumping (\geq 360–400 ms, explosive or slow SSC) [19,20] or the countermovement jump (CMJ; >800 ms) [18]. Indeed, the type of muscle action (e.g., complete SSC [eccentricamortization-concentric] vs. concentric-only movement; fast vs. slow SSC) may affect the HPC adaptations to PJT. For example, fast SSC PJT drills may exert a more significant effect on a linear sprint (ground contact times [GCT] ~150 ms) and slow SSC PJT drills during actions requiring CODS (GCT ~500 ms during turning movement) [21]. A PJT also involves exercises requiring multi-joint coordination of the lower body and considerable voluntary effort (e.g., near-maximal or maximal vertical jump height) during the concentric portion of a jump against the force of gravity, in addition to the ability to resist strain on the musculoskeletal complex during the eccentric-landing phase [22–24]. Indeed, different jumps may involve low (e.g., jump to box) or high (e.g., drop jump) eccentric groundimpact forces that can reach up to 10 times body mass and usually exploit the mechanism of the SSC to augment performance [22–24]. Moreover, PJT may involve either unilateral or bilateral leg movements, without external load (e.g., body mass load) or with external load (e.g., loaded CMJ, jump squat), with different potentials to affect the force-velocity profile [25]. A PJT program also involves exercises with varying directions of force application (e.g., vertical vs. horizontal), which may affect the degree of HPC adaptation. For example, vertical-predominant jump training may significantly impact HPC with a

greater vertical component (e.g., vertical jump). In comparison, horizontal-predominant PJT may have a greater effect on HPC with a greater horizontal component (e.g., linear sprint) [26]. Furthermore, the specificity of the PJT exercise concerning the targeted outcome, and the inter-repetition pattern (e.g., cyclic vs. acyclic) [27], may additionally affect HPC adaptations.

Because of these variations, a wide array of PJT exercises are available to physical conditioning coaches to facilitate a range of HPC adaptations in line with manipulating parameters such as training intensity, frequency, or jump repetitions [28–30]. Although there is a reasonable amount of scientific literature on the effects of the type of PJT exercise on HPC adaptations, considering the myriad of PJT exercise variations that are possible [31–33], it is likely that a majority of the PJT types that could be incorporated into a training program have not been adequately investigated. Indeed, coaches' decisions regarding potentially relevant PJT moderators are frequently based on practical experience or evidence from cross-sectional studies with particular populations [34]. Moreover, experimental research approaches in PJT studies usually compare a limited number of PJT exercises. Indeed, PJT studies commonly include only two or three groups of participants, and a control group is not always available. Furthermore, most PJT studies involved only small samples of participants (i.e., n = 10) [3,4], precluding a generalization of results to broader groups [35]. In this context, an alternative research approach to better analyze the effect of a broader range of PJT exercises may involve a systematic literature review.

Systematic reviews may assist practitioners in selecting more effective and safer PJT prescriptions through an evidence-based decision approach [36–38]. Although some systematic reviews with meta-analyses attempted to analyze the role of potentially relevant PJT moderators (e.g., PJT intensity) on HPC [39,40], analyses on PJT exercise type were usually precluded due to an insufficient number of studies available. Relatedly, systematic reviews, with and without meta-analyses, involve inherent strict inclusion criteria [41–43], usually restricted to randomized-controlled studies. However, such a research design can be logistically challenging in PJT studies, particularly with highly trained athletes. This would involve the exclusion of such studies from systematic reviews. Thus, much of the evidence in this field would be limited to analyses, precluding a more comprehensive analysis regarding the potential effects of PJT on HPC. An alternative approach to a traditional systematic review would involve a systematic scoping review.

Scoping reviews perform a systematic mapping of existing evidence and identify relevant gaps in the literature [44,45]. Scoping studies aim to provide more than pooled results or analytical comparisons by also mapping the existing evidence [45]. Future research would benefit from clear guidance based on an evidence-gap map (EGM) [46,47], and scoping reviews provide a suitable and systematic approach to building such maps [45]. Fitting into the broad approach of most scoping studies, EGMs graphically represent the body of evidence, conveying an intuitive visual interpretation of research efforts allocation (i.e., where the evidence is rich versus where it is scarce) [46–48]. Such data assists in developing policies and guidelines and exposes areas requiring further research [46–48]. Sportsmedicine-related reviews, including EGMs, have been published in recent years [49–51]. A scoping review with an EGM will provide a clearer picture of what is known about PJT exercise type, as a prescription variable, for physical performance maximization in healthy participants, helping inform future policies and funding.

Previous systematic scoping reviews [3,4,52] have addressed PJT programming issues. However, these studies included a broad scope, not focusing on the potential role of the type of PJT exercise on HPC, concentrating on a particular group of participants (e.g., soccer players). Additionally, the rate of yearly PJT-related publications increased 25-fold between 2000 and 2017 [3]. More frequent updates are necessary for sports science. Moreover, the increasing number of publications in PJT will likely render prescription reviews quickly outdated. In rapidly emerging research fields, 25% of systematic reviews are obsolete within two years and 50% within five years. Periodic systematic review updates of the literature (a systematic living review of the literature) have been recommended to cope with fast-growing fields of knowledge [53]. The main advantage of this approach is that it assumes that new knowledge will improve sports and clinical decision making [53]. As such, a continuous systematic review update based on the new relevant evidence seems a good option [54,55]. Such a potentially suitable method has yet to be applied in the field of PJT effects on HPC and the potential moderator role of the PJT exercise type.

Considering this rationale, this article aims to summarize the published scientific literature related to HPC adaptations (e.g., jumping) to PJT, focusing on the role of the type of PJT exercise as an independent prescription variable, using a systematic scoping review approach. Therefore, this systematic scoping review would add to the literature by grouping the vast number of studies, independent of the study design (i.e., controlled, not controlled, randomized), involving PJT interventions to improve HPC performance. Although previous scoping reviews have addressed the role of PJT, none have included a particular focus on the role of the type of PJT exercise as an independent prescription variable on a broad number of HPC and groups of participants. This review approach would add valuable information to the literature for practitioners and applied researchers.

2. Methods

2.1. Procedures

A systematic scoping review was conducted following previous guidelines, including the Preferred Reporting Items for Systematic Reviews and Meta-Analyses (PRISMA 2020) and PRISMA extension for Scoping Reviews [44,56–59].

2.2. Literature Search: Administration and Update

We considered recommendations from systematic scoping reviews that previously examined the PJT literature [3,4]. Computerized literature searches were conducted in PubMed, Web of Science, and SCOPUS electronic databases. The search strategy was performed using the Boolean operators AND in different combinations with keywords for all database fields (i.e., "ballistic", "complex", "cycle", "force", "plyometric", "shortening" "stretch", "training", "velocity") or title database field (i.e., "explosive", "jump", "power", "training"). These were combined as (i) "ballistic" AND "training", (ii) "complex" AND "explosive" AND "training", (iii) "explosive" AND "training", (iv) "force-velocity" AND "training", (v) "jump" AND "training", (vi) "plyometric" AND "training", (vii) "power" AND "training", and (viii) "stretch" AND "shortening" AND "cycle" AND "training". After an initial investigation in April 2017, an account was created by one of the authors (RRC) in each of the respective databases, through which the author received automatically generated email updates regarding the search terms used. The search was refined in May 2019 and August 2021, with updates received daily (if available). Studies were eligible for inclusion up to October 2022. The main advantage of this search approach is that it assumes that new knowledge will appear and allow improvements in sports/clinical decision making [53–55]. Indeed, the rate of PJT studies published yearly has increased exponentially since 2010 [3,4]. The same author (RRC) conducted the initial search and removed duplicates using the automated removal function of duplicates of EndNoteTM 20.4.1 for Windows (ClarivateTM), with further manual removal of duplicates if required. After that, the search results were analyzed according to the eligibility criteria. The electronic Supplementary Material describes the search strategy (code line) for each database and the background of the search history (Table S1).

In selecting studies for inclusion, all relevant titles were reviewed before examining the abstracts and full texts. Then, a double screening was performed [60]. First, one experienced researcher (RRC) independently screened the retrieved studies' titles, abstracts, and full texts, with a second author (ED) confirming. Potential discrepancies between the two authors regarding inclusion and exclusion criteria (e.g., intervention adequacy) were resolved through consensus with a third author (RKT) during the search and review process). After that, the list of included studies and the inclusion criteria were sent to two independent world experts in the field of PJT, identified through the "Plyometric Exercise" field in Expertscape[®]. Due to a large number of expected studies, there may have been reduced compliance from the experts, especially since (by definition) they cannot be invited to be coauthors of the manuscript (otherwise, they would not be independent experts). A three-week waiting period was granted for the 1st response (including a reminder after the first two weeks) and an additional four-week period for completing the task in case of a positive response. Upon having the final list of included studies, we manually searched for errata and retractions [61] and retrieved pre-registered or pre-published protocols and supplementary files when available. Snowballing citation tracking was not performed due to the large number of studies expected to be included in this systematic scoping review. If the number of initially included studies had proved to be not enough to provide representative data on past and current trends in this field (i.e., <100 studies), with further studies likely making an impact on our results, manual searches would have been performed within the reference lists of the studies deemed eligible for inclusion after the automated searches. We also selected representative systematic reviews on the topic and checked their reference list.

2.3. Inclusion and Exclusion Criteria

Research articles published in peer-reviewed journals were considered, with no publication date or language limitations. Eligibility criteria were based on the Participants, Intervention, Comparators, Outcomes, and Study Design (PICOS) framework [56]: (P) Healthy participants of any age, sex, or sport. Studies with injured (e.g., studies on rehabilitation or return to sports) were excluded; (I) Chronic (multiple sessions with an assessment of preto post-differences) interventions exclusively using any form of PJT exercise type (e.g., vertical, unilateral), either single mode (e.g., vertical only) or combined mode (e.g., vertical combined with horizontal PJT exercises). Multimodal interventions (e.g., PJT + heavy load resistance training) were considered only if studies included two experimental groups under the same multimodal intervention, with the only difference between groups being the type of PJT exercise. An evidence-based [3,4] decision was considered to determine the minimal effective PJT duration (weeks) for the improvement of HPC, i.e., \geq 2 weeks; (C) Comparators include PJT exercises with different modes (e.g., vertical vs. horizontal; vertical vs. horizontal combined with vertical); (O) Considered outcomes (but not limited to): physiological, biomechanical, biochemical, psychological, performance-related outcomes/adaptations, or data on injury risk (from prevention-focused studies); (S) Single- or multi-arm, randomized (parallel, crossover, cluster, other), or non-randomized.

Only original studies in peer-reviewed and full-text format were eligible to be included. Additional exclusion criteria: books, book chapters, and congress abstracts, as well as crosssectional and review papers, and training-related studies that did not focus on the effects of PJT exercises, such as plyometric training without the use of jumps (e.g., upper-body plyometrics only). Also excluded were retrospective studies, prospective studies (e.g., the relationship between bone density at the end of PJT and several years of follow-up), studies in which the use of PJT exercises was not clearly described (e.g., authors stated "plyometric exercises were implemented", without further explanation), studies for which only the abstract was available, case reports, special communications, letters to the editor, invited commentaries, errata, studies with questionable quality or unclear peer-review process from the journal [62], overtraining studies, and detraining studies. In the case of detraining studies, these were considered for inclusion if they involved training before a detraining period. Because of expected difficulties with the translation of research articles written in different languages and the fact that 99.6% of the PJT literature is published in English [3], only articles written in English, Spanish, German, and Portuguese (i.e., authors' native languages), were considered for inclusion.

3. Data Extraction

3.1. Data Collection Process

Being a systematic scoping review, data refer to study characteristics and their outcomes but do not include the actual data results derived from specific tests-measurements, which were not extracted. All data was coded into a specifically designed Microsoft[®] Excel worksheet. If relevant data or contextual information proved to be missing, the studies' authors were contacted through email, and a three-week waiting period was granted for the response (including a reminder after the first two weeks). Without a response within three weeks, the study was excluded if the needed information was required according to eligibility criteria. If the missing information was not integral to the eligibility criteria, the study was included in the review.

3.2. Data Items

Participant-related information: sample size, age, sex, sport, season timing (e.g., preseason, competitive phase), fitness level, body mass, height, and previous experience with PJT.

Intervention-related information focused on chronic adaptations: intervention length, PJT exercise type (e.g., vertical), identifying the box height when appropriate (e.g., PJT involving drop jump exercise); repetitions; intensity; frequency; co-interventions (e.g., PJT combined with heavy resistance training); inter-repetition, inter-set, and inter-day recovery time; type of surface; progressive load dose; application strategy (e.g., replaced a portion of formal training with PJT); and tapering strategies.

Comparators: other PJT exercise types, i.e., in the same study, two groups should be included in the PJT intervention, with the only difference between the groups being the type of PJT exercise used during the intervention period.

Outcomes: physiological (e.g., muscle fiber diameter), psychological (e.g., rate of perceived exertion [RPE]), HPC (e.g., CMJ height; CMJ force; a range of motion), and system level(s) (e.g., cardiovascular, musculoskeletal, nervous). The HPC outcomes will also be analyzed according to their factor emphasis (e.g., strength, flexibility) to provide an overview of which categories are being assessed. Considering the goal of providing a systematic scoping review with an evidence-gap map, outcomes were registered, but their results were not. For example, k studies assessed the CMJ, but the actual measurement values were irrelevant.

Study design-based evidence-level: a color coding denoted randomized (green) and non-randomized multi-arm (yellow) studies. Considering the purposes of this systematic scoping review, analyzing the risk of bias in studies would not impact our results or the assessment of research trends [63].

One author (RRC) performed data extraction, and a second author (ED) provided confirmation, and any discrepancies between them were resolved through consensus with a third author (RKT).

3.3. Data Management and Synthesis Methods

A narrative synthesis was performed, accompanied by data summaries (e.g., number, percentage) for the previously defined data items to provide an overview of the existing body and the corresponding gaps in research. An EGM was constructed to graphically represent the body of evidence and intuitively convey an overview of the existing evidence and the current research gaps [46–48].

3.4. Registration and Protocol

The protocol was pre-registered in Open Science Framework (OSF). The first reference given by OSF was: Barrio, E. D., Thapa, R. K., & Ramirez-Campillo, R. (20 October 2022). What don't we know about plyometric jump training exercise type optimization, as a prescription variable, for human performance maximization: A systematic scoping review with evidence-gap map. "https://doi.org/10.17605/OSF.IO/Q2Y3A (accessed on 4 August 2023)".

4. Results

Figure 1 provides a graphical schematization of the study selection process. Through database searching, 12,503 records were initially identified, and 69 studies were included in this systematic scoping review. The supplementary electronic material (Table S2) presents the studies excluded (with reasons) at the preliminary qualitative synthesis stage.

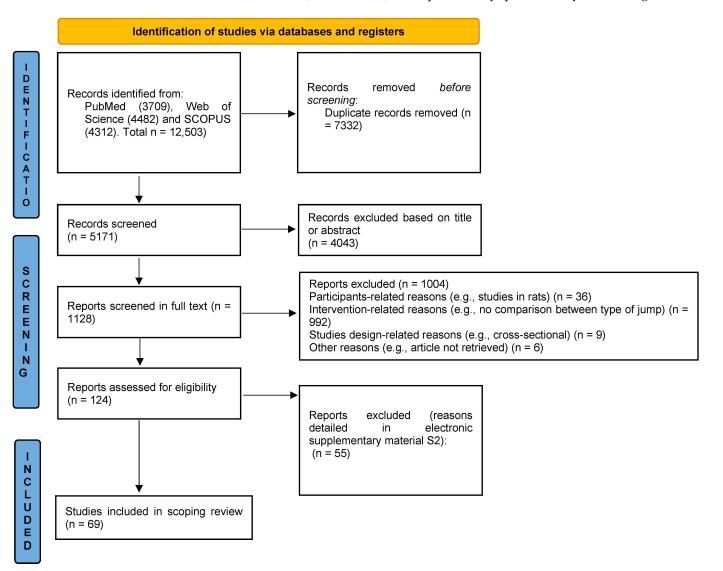


Figure 1. PRISMA flow diagram of the identification of studies.

The 69 studies included appeared in 37 different journals, all written in English, with an exponential increase in the number of published articles per year in recent years. Table 1 summarizes the articles included in this systematic scoping review. Figure 2 shows the number of articles included accumulated (grouped) over periods of five years (Figure 2).

Study	Randomization	Sample Size	Gender	Age	Freq	Dur	Box Height	Total Jumps	Type of Jump Training	Combined	Tests
		10		24.9			35, 40, 45		Depth jump		
Abass (2009) [64]	Yes	10	Male	24.9	3	12	NA	NR	Rebound jump	No	- Back and leg maximal strength
[*-]		10		27.5	-		NA	-	Horizontal unilateral	_	
		12		22.3					Hip depth jump		- One- and two-legged vertical jump, 30 m
Andrew et al. (2010) [65]	Yes	13	Mix	20.8	2	12	15-60	2016	Knee depth jump	No	sprint, standing broad jump, 1RM seated
		13		20.8					Ankle depth jump		single leg press, both
Asadi (2012)	N	8	Mala	20.2	- 2	(45	1200	DJ	– No	- COD Illinois Agility and T-test
[66]	Yes	8	Male	20.3	- 2	6	NA	1200	CMJ		- COD minors Aginty and 1-test
Berger (1963)	NI-	20	Male	NR	2	7	NA	210	SJ (50-60% of 10RM)	NI-	- CMJ jump height
[67]	No	19	Male	INK	3	1	NA	210	CMJ	– No	- CMJ Jump neight
Blakey and		11					110		DJ		
Southard	Yes	10	Male	18–21	2	8	40	500	DJ	RT	1RM leg pressMargaria test power level
(1987) [68]		10					NA		Vertical jumps	_	
		7						1800 FCPL	Mix bilateral		- CMJ, unilateral, and index, DJ (30 cm)
Bogdanis et al. (2019) [69]	Yes	8	Mix	18.2–25.8	2	6	NR	900 FCPL	Mix unilateral	RT	height and contact time, RSI, max isometric force (N), RFD (N.s), 1RM leg ext and curl (Sum of right and left, max force bil index)
Bouguezzi		7		11.2	_	_			Mix SSC		- Sprint 5 and 20 m, COD Illinois Agility,
et al. (2020) [27]	Yes	8	Male	11.3	- 2	8	NA	1360	Mix non-SSC	– No	CMJ, RSI, kicking distance
Byrne et al.	N	6	N 1	23.8	0	0	40 (height)	660 -	DJ (counter)	NT	- CMJ (cm), RSI 20, 30, 40, 50, and 60, and
(2010) [70]	Yes	6	Male	20.8	- 2	0	30 (RSI)	660	DJ (bounce)	– No	trained height, inter-individual responses
Chottidao et al.		12		15.5			20		Mix		- Vertical leg stiffness, jump power, RFD
(2022) [71]	Yes	12	Male	15.6	3	8	NA	2220	Mimic rope jump	No	(peak and average), jab and cross punch (velocity and force), reaction and movement time
							NA		CMJ		
Clutch et al. (1983) [72]	Yes	12	Male	20.9	2	4	30	320	DJ	RT	 Leg strength (1RM squat), vertical jump (cm), max iso knee extension (125°) (N)
							75–110		DJ		

 Table 1. Description of studies included.

Study	Randomization	Sample Size	Gender	Age	Freq	Dur	Box Height	Total Jumps	Type of Jump Training	Combined	Tests
Cronin et al.		14				10			Bungy squat jump		- Strength and power (EMG, kg, mean and
(2003) [73]	Yes	14	Mix	23.1	2	10	NA	804	Non-bungy squat jump	- No	peak velocity) (N and W), single leg jump (cm), lunge test (s), COD T-test (s)
Dello Iacono		9							DJ unilateral/vertical	_	- CMJ (cm, GRF, vertical impulse, leg-spring
et al. (2017) [74]	Yes	9	Male	23.4	2	10	25	1028	DJ unilateral/horizontal.	No	stiffness, contact time, RSI, and total time), COD (total time, 10 m time, time to perform a turn, step length (0–1.2–4), step frequency, contact time first in 10 m and to turn)
		9							Jump squat parallel		- Distal, mid, proximal portion and changes
Earp et al. (2015) [75]	Yes	9	Male	18–35	3	8	NA	872	Jump squat volitional	No	in Sum of quadriceps, vastus lateralis, intermedius, medialis, and rectus femoris, 1RM to BM ratio
		15		27.6					CMJ + box jumps		- CMJ height, shoulder angular velocity, hip
Emamian et al.	Yes	15	Male	26.2	3	6	60	756	CMJ + box jumps (no arms)	NR	angle, hip angular velocity, knee angle, and knee angular velocity at take-off, hip, knee,
(2022) [76]		15		27.1					CMJ + box jumps (no knee)		and ankle angle at the end of the eccentric phase
Gehri et al.		11	Mix	20	- 2	12	40	704	DJ	- No	- SJ, CMJ, and DJ (height and positive energy)
(1998) [77]	Yes	7	IVIIX	19.5	- 2	12	NA	704	CMJ	- INO	- 5J, CiviJ, and DJ (neight and positive energy)
Gonzalo-Skok		9		13.3	_		20		Mix—vertical/bilateral	_	- 5, 10, 25 m sprint, CMJ, CMJ (left and right),
et al. (2019) [78]	Yes	9	Male	13.2	2	6	10	960	Mix—horizontal/unilateral	No	horizontal jump (left and right), COD (V-cut and COD 180), dorsiflexion (right and left), SEBT (left and right, anterior and posterior)
		10					40-90		DJ—optimal height		- Sargent jump, standard depth jump, knee
Hawkins (1978) [79]	Yes	10	Male	NR	2/3	6	40-90	552	DJ—less height and loaded	No	extensor, plantar flexor (1RM),
		8					40-90	-	DJ—less height	_	inter-individual data reported
Hoffman et al.		15							SJ—load	_	- BM, 1RM squat and power clean, 40-yard
(2005) [80]	Yes	16	Male	19.8	2	5	NA	160	SJ—concentric load	No	sprint, COD T-test, vertical jump, SJ 70% RM (power and EMG)
Holcomb et al.		10		NR—			NA		CMJ	_	CMI (height and need new or)
(1996) [81]	Yes	10	Male	college	3	8	40, 50, 60	1728	DJ (ankle, knee, and hip)	No	CMJ (height and peak power)SJ (height and peak power)
· · · -		10		age			40, 50, 60		DJ		

Study	Randomization	Sample Size	Gender	Age	Freq	Dur	Box Height	Total Jumps	Type of Jump Training	Combined	Tests
		10		23.7					Non-braking weighted SJ		- CMJ, SJ, and weight SJ (W and W.kg), RSI,
Hori et al. (2008) [82]	No	10	Male	24.8	2	8	NA	576	Braking weighted SJ	No	jump and reach, con and ecc squat (1RM), isometric quadriceps and hamstrings strength (10° , 30° , 50° , 70° , 90°), isokinetic con/ecc quads and hams strength (60° /s, 180° /s, 360° /s)
Hortobagyi		15							Mix—Vertical		- BM, height, thigh and calf girth, SBJ, five
et al. (1990) [83]	Yes	15	Male	13.4	2	10	NA	2600	Mix—Horizontal	No	bound test, vertical jump, vertical jump one leg after a 3-step run-up and back throw over head of a 4 kg ball (cm)
		7		20.1					Mix-Assisted elastics		
Khoadei et al. (2017) [84]	Yes	9	Male	20.9	3	4	NA	1480	Mix—Resisted elastics.	No	 Sprint time (10, 10–20, 20–30, and 30 m) Agility T-test and Illinois (s)
()[]		8		20.9					Mix	-	
King and Cipriani (2010)	N	11	Male	15.3	- 2	(NA	100/	Mix—Sagittal plane	- No	- Vertical jump (cm)
[85]	Yes	10	Male	15.1	2	6	NA	1296	Mix—Frontal plane	INO	- vertical junip (citi)
Kusuma et al.	X	11		45.45		0			Rope jump	ND	- Inter-individual responses; responders, VO ₂
(2020) [86]	Yes	11	Male	15–17	3	8	NA	NR	High jump	- NR	max (mL/kg/min), anaerobic threshold (bpm)
Laurent et al.	NT	11		10.00	•	10	20.40	2000	Mix—Bounce DJ	- NT	- DJ 20, 40, 60 cm (height, contact, RSI), MVC
(2020) [87]	No	11	Mix	19–26	2	10	30-40	2980	Mix—Counter DJ	- No	torque, CMJ (height), tendon stiffness index, Achilles tendon CSA
Loturco et al.	Yes	13	Male	18.5	3	2	NA	180	SJ—traditional weight	- No	- SJ and CMJ (cm), SJ, half squat power
(2020) [88]	les	12	Male	10.5	3	2	INA	100	SJ—elastic band	INO	(W.kg), 5, 10, and 20 m sprint, COD zig-zag
Loturco et al.	X	12		18.2	_ 2, 4,	•	NT 4	510	CMJ—vertical		- Vert and horizontal jump (height, peak
(2015) [8]	Yes	12	Male	18.5	5	3	NA	512	SLJ—horizontal	- No	force), 10 and 20 m sprint and accel, effect to speed and accel
Machado et al.	Yes	8	Male	38	- 2	0	45	2880 s	SJ	- No	- 5 km trial sport-specific
(2019) [89]	ies	8	Male	39	2	0	45	2000 \$	DJ	INO	- 5 kiit that sport-specific
Makaruk et al.	Yes	12	Male	22.2	- 3	6	20-30-40- 60-76-84-	3888	Mix—Acyclical	- No	- CMJ, repeated CMJ, DJ (force, height, knee
(2014) [90]	165	12	Iviale	22.7	3	0	60-76-84- 91	3000	Mix—Cyclical	INU	flexion degree, landing time)

Study	Randomization	Sample Size	Gender	Age	Freq	Dur	Box Height	Total Jumps	Type of Jump Training	Combined	Tests
Makaruk et al.	N	16		20.6		10	15–20		Mix—Unilateral) T	- Wingate peak power (W), five alternate leg
(2011) [91]	Yes	18	Female	20.9	- 2	12	30–35	6424 FCPL	Mix—Bilateral	- No	bounds (m), CMJ, and UCMJ (W and m)
Manouras et al.	N	10		20.7	1	0	40	(00)	Mix—Vertical	N	- 10 and 30 m sprint, COD right and left side,
(2016) [92]	Yes	10	Male	19.1	- 1	8	40	680	Mix—Horizontal	- No	horizontal and vertical jump
		12							CMJ—Unloaded		
Markovic et al.	Yes	12	Male	23.7	3	8	NA	1404	CMJ—Negative elastic	- No	- 1RM squat, SJ, and CMJ (GRF, concentric
(2013) [93]	165	12	Iviale	23.7	5	0	INA	1404	CMJ—Positive elastic	- 110	time, height, power maximal, mean, etc.)
		11							CMJ—Vest, change inertia	-	
Markovic et al.	N	10	Mala	11	3	7	NTA	12(0	CMJ—Deloaded machine	N.	- Quadriceps peak torque, CMJ from -30% to
(2011) [94]	Yes	10	Male	11	3	1	NA	1260	CMJ—Loaded dumbbells	- No	+30% BW (Mechanical behavior parameters)
Marshall and	N	34				0	•	-	DJ—Bounce		0.0
Moran (2013) [95]	Yes	35	Male	22	3	8	30	768	DJ-Countermovement	- No	- CMJ
Mastalerz et al.	X	12		22.24	-		NR	000	Mix—Inclined plane	N	- Knee ext power (30, 60, 180, 240°/s), CMJ
(2009) [96]	Yes	12	Male	22–24	5	4	NK	800	Mix—Vertical	- No	(power), EMG concentric vastus lateralis and rectus femoris (average and mean)
Masterson and	N	10	2.6	20.2	2	10	NT 4	1620 s	Rope jump	N	- CMJ (W), 50-yard sprint, Wingate (mean
Brown (1993) [97]	Yes	12	Mix	20.3	- 3	10	NA	660 reps	CMJ	- No	and maximal), 1RM (leg press bench press)
Matavulj et al.	Yes	11	Male	15–16	3	(50	540	DJ—100 cm	N-	- CMJ, RFD (knee and hip extensors), MIF
(2001) [98]	res	11	wale	15-16	3	6	100	540	DJ—50 cm	- No	(knee and hip extensors)
Mazurek et al.	N	14	Male	20	2–3	5	20, 40, 60,	1218	Mix—RSI fast SSC	- Yes—RT	- Anthropometric, aerobic capacity, RSI, SJ,
(2018) [99]	Yes	12	wale	20	2-3	5	76	1218	Mix—height, low SSC	res—KI	CMJ, and SJ (height)
		9		24.2					SJ—80%1RM		- Anthropometric, 1RM squat, 30 SJ 30%,
McBride et al. (2002) [100]	No—1RM squat ratio	10	Male	21.6	2	6	NA	Ind	SJ—30%1RM	No	55%, 80% (height, peak force, power peak, EMG vastus lateralis), COD agility, 5, 10, and 20 m sprint
McClenton	X	10		22.1			NA	139	Mix- Vertimax machine	- N.	Variational immer (and)
et al. (2008) [101]	Yes	10	Mix	21.3	- 2	6	50-100	137	DJ	- No	- Vertical jump (cm)

Study	Randomization	Sample Size	Gender	Age	Freq	Dur	Box Height	Total Jumps	Type of Jump Training	Combined	Tests
McCormick		7		16.3					Mix—Frontal plane		- CMJ, SLJ, right and left lateral hop
et al. (2016) [102]	Yes	7	Female ⁻	15.7	- 2	6	NA	1296	Mix—Sagittal plane	- No	- COD right and left lateral shuffle test
		NR	Male						Mix—Unilateral		
		NR	Male						Mix—Bilateral	_	
McCurdy et al.	Yes	NR	Female	20.7	2	6	NA	>360 NCR	Mix—Unilateral	_ Yes—RT	 Bilateral and unilateral (squat, vertical jump height, absolute and relative power)
(2005) [103]	100	NR	Female	2011	-	Ū		,	Mix—Bilateral	_ 100 111	- Margaria–Kalamen stair climb
		NR	Mix						Mix—Unilateral	_	
		NR	Mix						Mix—Bilateral	_	
McGuigan		9		24.2					SJ—30%1RM	_	- Weight, BM, 1RM squat, myosin heavy
et al. (2003) [104]	Yes	9	Male	21.2	2	8	NA	Ind	SJ—80%1RM	No	chain and fibers (Type I, IIa, and IIb), percentage, mobility, and change of titin-1 and titin-2
		10		20.7			45		DJ		- Muscle soreness, 24, 48 h post (rectus,
Mirzaei et al. (2014) [105]	Yes	10	Male	21.2	2	6	NA	1200	СМЈ	No	biceps femoris, and gastrocnemius), vertical jump and SLJ, 20 and 40 m sprint, COD T-test and Illinois, 1RM leg press
Mirzaei et al.		9		20.5	-		45		DJ		- Isometric knee ext EMG (vastus medialis
(2013) [106]	Yes	9	Male -	20.6	- 2	6	NA	1200	СМЈ	- No	and rectus femoralis), CMJ (height)
Ramirez-		25		13.9			30		DJ—30 cm		- CMJ (height), 20 cm RSI, 5 multiple bounds,
Campillo et al. (2018) [107]	Yes	24	Male	13.1	2	7	Optimal RSI	906	DJ—Optimal (10 to 40)	No	20 m sprint, COD, 5RM squat, 2.4 km trial time, kicking distance
		10		11.6				1610	Mix—Vertical		- CMJ vert and horizontal, 20 cm DJ (RSI),
Ramirez- Campillo et al.	Yes	10	Male .	11.4	2	6	NA	1610	Mix—Horizontal	- _ No	multiple 5 bound, kicking velocity, 15 and 30 m sprint-test, and Yo-Yo recovery and
(2015) [26]	100	10		11.2		0		1440	Mix—Vertical/Horizontal		stance eyes open and closed (medial lateral and anterior posterior)
		12		11				2160 FCPL	Mix—Bilateral		- CMJ horizontal and vert (right, left, and
Ramirez- Campillo et al.	Var	16	- Male	11.6		6	NTA	1080 FCPL	Mix—Unilateral	- No	bilateral), 20 cm DJ (RSI), multiple 5 bound, kicking velocity, 15 and 30 m sprint, T-test,
(2015) [108]	Yes	12	iviale -	11.6	- 2	6	NA	1440 FCPL	Mix—Bilateral/Unilateral	- No	and Yo-Yo recovery and stance eyes open and closed perturbed (medial lateral and anterior posterior)

Study	Randomization	Sample Size	Gender	Age	Freq	Dur	Box Height	Total Jumps	Type of Jump Training	Combined		Tests
Rosas et al.		21	M 1	12.3	- 2	(NTA	1152	Mix	N.	-	CMJ vert and horizontal (right, left, and
(2016) [109]	Yes	21	Male -	12.1	- 2	6	NA	1152	Mix—handheld haltered	- No		bilateral), 20 cm DJ (RSI), kicking velocity
Ruffieux et al.	N	13	г 1	20.4	- 2	6	37	720	CMJ (80%) + DJ (20%)	Yes—		CMJ, CMJ arm swing, CMJ run-up and DJ
(2020) [110]	Yes	13	Female -	22	- 2	6	37	720	DJ (80%) + CMJ (20%)	regular	-	Cwij, Cwij ann swing, Cwij fuil-up and Dj
Sheppard et al.	Yes	8	Mix	21.8	3	5	NA	705	CMJ—load eccentric	Yes—	-	CMJ (height, peak velocity, peak force, and
(2008) [111]	ies	8	IVIIX	21.0	3	5	INA	703	CMJ—without load	volleyball		power)
Singh et al.	Vac	8	Mix	23	2	6	30-40	240	DJ—low to high	- Yes—RT	-	10 and 20 m sprint
(2018) [112]	Yes	8	IVIIX	23	2	6	70–85	240	DJ—high to low	res—K1	-	505 COD
Singh and		20					20.25.20		DJ—Vertical	_		
Singh (2013)	Yes	20	Male	18–21	2	10	20, 25, 30, 35, 40	1200	DJ—Horizontal	NR	-	45.72 m sprint
[113]		20					,		DJ—Vertical/Horizontal	-		
Singh and		20							DJ—Vertical			
Singh (2012)	Yes	20	Male	19.9	2	10	Optimal 20–40	1200	DJ—Horizontal	NR	-	DJ (height)
[114]		20							DJ—Vertical/Horizontal	-		
Singh and		20							DJ—Vertical			
Singh (2012)	Yes	20	Male	19.9	2	10	Optimal 20–40	1200	DJ—Horizontal	NR	-	Running long jump
[115]		20					-0 10		DJ—Vertical/Horizontal	-		
Sotiropoulos		11					Optimal RSI		DJ—Optimal RSI		-	1RM half squat, SJ, CMJ, and CMJ no arms
et al. (2022) [116]	Yes	11	Female	23.8	1–2	8	25% high	600	DJ—25% high	Yes—RT		(height), DJ 20, 30, 40, 50, 60, and 70 cm (height, contact time, and RSI)
[0]		11					25% low		DJ—25% less	-		(8))
Staniszewski et al. (2021)	Yes	13	Male	21	5	4	14–28	1600	Box upward + vertical jumps	Yes—PE	-	Muscle torque (hip and knee flexors, extensors, and plantar flexor), CMJ (force,
[117]	165	13	Iviaie	Δ1	5	Ŧ	14-20	1000	Box downward + vertical jumps	classes		velocity, power, height, and range of swing), creatinkinase

Study	Randomization	Sample Size	Gender	Age	Freq	Dur	Box Height	Total Jumps	Type of Jump Training	Combined	d Tests
Stern et al.		11					30-40		Mix—Unilateral	RT split	- 1RM squat and split, CMJ, single leg CMJ,
(2020) [118]	Yes	12	Male	17.6	2	6	15–20	576	Mix—Bilateral	RT squat	 SLJ, RSI (left, right, and reactive), 10 and 30 m sprint, COD 505 left and right (time, deficit)
Stien et al.		18	г 1	21.3	- 2-3	8	NA	1380	Mix—elastic band assisted	No	- Squat 40, 60, 80% (con velocity), SJ (height),
(2020) [119]	Yes	18	Female -	20.9	_ 2-3	0	INA	1560	Mix-elastic band resisted	INO	muscle thickness vastus lateralis
Strate et al.	Yes	16	- Female -	21.3	- 2-5	8	NA	1380	Mix—elastic band assisted	No	- Training attendance, CMJ (height), 40 m
(2022) [120]	les	17	remale	20.9	2-3	0	INA	1360	Mix—elastic band resisted	INO	sprint (speed, accel, and time)
		11		24	_		30, 50, 75		DJ—Bounded		- DJ 30, 50, and 75 cm (GCT, height, RSI,
Taube et al. (2012) [121]	Yes	11	Mix	25	3	4	30	396	DJCounter	No	H-reflex/M-wave ratio, M-wave, soleus, rectus femoris, gastrocnemius; tibialis anterior muscle activity and hip, knee, and ankle flexion angle)
Thomas et al.	Yes	6	Male	17.3	2	6	40	580	DJ	No	- Vertical jump, 505 COD, 5, 10, 15, and
(2009) [122]	res	6	Male	17.3	2	6	NA	580	СМЈ	· INO	20 m sprint
Trzaskoma et al. (2010)	Yes	10	- Male -	22.1	_ 1	2	NA	1176	Pendulum "natural" take off	No	- CMJ (height, power, and Sum of torques hip
[123]	ies	10	Male	22.6	4	3	NA	1176	Pendulum "impact" take off	INO	and knee extensors), 1RM squat
		8		18.9			30		Mix—Horizontal		
Watkins et al.	Yes	8	Male -	1017		2	20-60	300	Mix—Vertical	No	 10, 20, 30 m sprint (time) VO, Vmax, F0 (N), F0rel (N·kg), Pmax (W),
(2021) [124]	les	12	wate	19.8	2	3	30		Mix—Horizontal	110	Prel (W·kg), Sfv, Srel, RFmax (%), DRF (%)
		12	-	1710			20-60	-	Mix—Vertical	-	
Weakley et al.	Yes	16	- Male -	20.8	- 3	4	NA	108 SJ + 72	SJ barbell + horizontal	Yes—RT	- Jump (height, peak velocity, peak power,
(2021) [125]	les	13	Male	21.4	3	4	INA	horizontal	SJ hexagonal + horizontal	+ others	mean power, mean force, and impulse)
Weltin et al.	N	12		21		4	NA	2890 FCPL	Unilateral lateral jumps	. N	- Lateral unilateral jumps (reduced/increased
(2017) [126]	Yes	12	Female -	22	3	4	45	>3940 FCPL	Mix—Bilateral vertical	No	degrees of trunk internal knee internal rotation, reduced trunk degrees, step width)

Study	Randomization	Sample Size	Gender	Age	Freq	Dur	Box Height	Total Jumps	Type of Jump Training	Combined	Tests
Wilson et al.	X	13	NID -	22.1		10	20-80	5 40	DJ	- NT	- CMJ, SJ, leg ext strength isokinetic, 30 m
(1993) [127]	Yes	13	NR -	23.7	- 2	10	NA	>540	SJ—Loaded	- No	sprint and 6 s cycling, isometric force, and RFD
Yang et al.	Yes	20	Mix -	13.4	2	10	NA	88,560-	Rope jump—freestyle	- No	- SLJ, 1RM left right-hand grip, flexibility,
(2020) [128]	ies	20	IVIIX	13.5	- 3	12	INA	95,040	Rope jump—traditional	INO	waist circumference, BMD
Young et al.	N	11	141	10.04	2		Max height	1(0	DJ—for height		- Standing vertical jump, run-up jump, SJ
(1999) [129]	Yes	5	Male	19–34	3	6	Max RSI	468	DJ—for RSI	- No	(height, dynamic and isometric strength relative to BM), DJ (height and RSI)

Note: abbreviations are ordered alphabetically. BM: body mass; BMD: bone mass density; CMJ: countermovement jump; COD: change of direction; DJ: drop jump; Dur: duration of plyometric jump training (weeks); EMG: electromyography; FCPL: foot contacts per leg; Freq: frequency of plyometric jump training (sessions per week); GCT: ground contact time; MIF: maximal isometric force; NA: not applicable; NR: not reported; PE: physical education; RFD: rate force development; RM: repetition-maximum; RSI: reactive strength index; RT: resistance training; SEBT: star excursion balance test; SJ: squat jump; SLJ: standing long jump; SSC: stretch-shortening cycle.

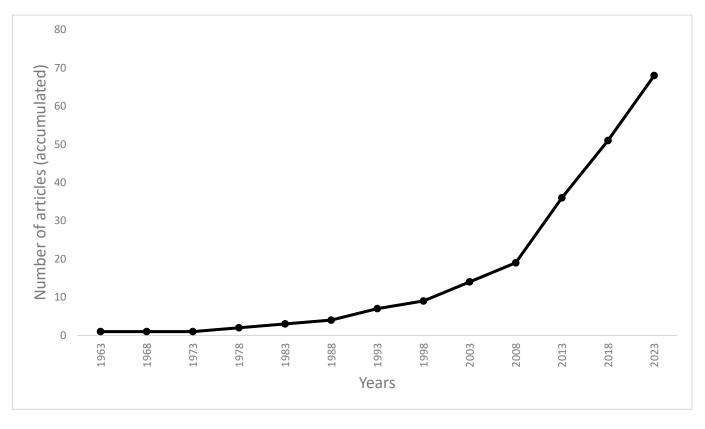


Figure 2. Number of included articles (accumulated) as per year of publication.

4.1. Participants' Characteristics and General Critical Elements of Plyometric Jump Training

Table 2 shows the participant characteristics from the 69 studies included. The range of participants' age was 11 to 39 years, with a mean of 20.1 years. Participants' mean body mass, stature, and body mass index were 69.5 kg, 174.1 cm, and 22.9 kg.m⁻², respectively. The rest of the relevant information is included in Table 2.

Table 3 shows the general critical elements of PJT. The underfoot surface type was not reported in 73.9% of studies (51 of 69). Regarding soft surfaces, 10.1% (7 of 69) of studies reported the use of grass, 4.3% used athletic mats (3 of 69), 2.9% (2 of 69) used sand, and only 1.4% (1 of 69) reported unstable surfaces. Three studies (2.9%) used special equipment (e.g., force plates or different machines) to perform PJT, and only one (1.4%) used a mixture of both types of surface (mat vs. wooden parquet). Concerning the total dose of interventions (e.g., foot contacts per leg, number of jumps, time, velocity, strength, etc.), 97.1% of studies report this information. A wide range of values was observed, from 137 to 3888 jumps. However, values varied according to training design (e.g., duration). PJT was combined with other training methods as part of an intervention in 17.4% (12 of 69) of studies, but no clear information was identified in 7.2% (5 of 69) of the studies. In most studies, combined resistance training was used the most in 66.7% (8 of 12) cases. Volleyball, physical education classes, and combined sprint, resistance training, and feedback were the other methods combined with PJT [33.3% (4 of 12)]. However, in most included studies [75.4% (52 of 69)], the PJT intervention programs were not combined with any other type of training. Training duration ranged from 3 to 12 weeks. A total of 79.7% of studies applied weeks of training (mode, in 21 of 69), with a mean of 7.1 weeks observed. Regarding training frequency, this ranged from 1 to 5 days per week; 55.1% of studies used 2 days per week, and 30.4% used 3 days per week. Only 8.6% applied a combination of training frequencies, commonly two and three sessions per week. PJT intensity was not clearly reported in 26.1% of the studies included. In comparison, 60.9% reported it as maximal using criteria such as height, distance, reactive strength index, optimal power, percentage of one repetition maximum, time, voluntary effort, velocity, rate of execution, force, or a

mixture of these. Only 13.0% used submaximal intensity, quantified as the percentage of one repetition maximum, height, distance, velocity, and rating of perceived exertion. The rest time between sets and/or exercises was not clearly reported for 21.7% of the studies. The rest interval extended from 30 to 600 s, with a mean of 132 s and a mode of 120 s (14 of 69). With regard to the rest period between plyometric jump repetitions, 66.7% of the studies did not specify the interval or were not applicable. For those that reported the duration, this ranged from 2 to 30 s, with a mean of 11 s and a mode of 15 s (8 of 69). The rest period between training sessions was not reported in 50.7% of the studies. Among those studies that reported this value, 48 and 72 h were the most typical rest period durations reported, with intervals ranging from 24 to 120 h.

4.2. The Type of PJT Exercise as an Independent Prescription Variable

All of the 69 included studies recruited two or more intervention groups, for a total of 154 study groups, and 33.7% of groups mixed different jumps during the intervention. Thus, 66.2% employed a kind of jump only [mostly CMJ (13.7%) or DJ (30.0%)]. Box heights for DJs ranged from 10 to 110 cm, and individualized prescription of heights was used in 6.2% (10 groups). The type of PJT exercise prescription was grouped into 33 different groups to show this analysis. Figure 3 includes an EGM of the 154 study groups grouped by type of jump employed and study design (e.g., randomized-controlled, randomized non-controlled, non-randomized controlled, and non-randomized non-controlled) (Figure 3). DJ (counter, bounce, weighted, and modified) was the most studied type of jump included in 43 groups, followed by CMJ (usual CMJ or modified) in 19 groups and SJ (usual SJ or modified) in 17 groups.

4.3. Comparisons of Plyometric Jump Training Exercises on Selected Outcomes of Human Physical Capabilities

Table 4 shows an EGM of PJT exercise type and outcomes measured in terms of HPC. Vertical jump and strength HPC outcomes were the most analyzed in 54 and 38 studies, respectively. Sprint, power, agility, physiological measurements, and horizontal jump performance were followed by 22, 22, 18, 16, and 12 studies, respectively. The least measured results related to HPC were biomechanical-related, sport-specific performance, balance, aerobic, asymmetry, and flexibility, by 7, 6, 3, 2, and 2 studies, respectively.

Bounce versus counter DJ or DJ using different box heights was the most used, 26 times, followed by vertical versus horizontal jumps comparison, 21 times. Bilateral versus unilateral and DJ versus CMJ comparisons were studied 21 times each. Assisted versus resisted and fast SSC versus slow SSC jumps were compared 15 and 11 times, respectively. The rest of the comparisons were measured fewer than ten times and were included in the EGM (Table 4).

The DJ results seem similar to those of CMJ in terms of improving vertical jump height; six studies compared these types of jump, with four noting similar improvements with both training prescriptions [81,105,106,122], one favoring DJ [77] and another CMJ [110].

No differences were found in any studies comparing bounce vs. counter DJ to improve lower limb strength [68,79,87,98,116,129]; only one favored the group that used optimal RSI box height [107]. To improve vertical jump performance, two studies favored counter DJ [95,116]; however, the other seven did not show differences between these comparators [70,79,87,98,107,121,129].

Ν	Male	71.0%		\geq 18 years of	d 72.5%		Ι	High	14.5%		Team s	sports	34.8%		Experience	20.3	3%		In-season	17.4%
Fe	emale	10.0%	-	<18 years ol	d 24.6%	Physical	n	oderate/ ormal	71.0%	_ Sport	Indivi spo		7.3%	PJT previous	No experience	43.5		– ning _	Pre-season	13.0%
Sex	Mix	17.4%	Age -	NCR	2.9%	performance l		Low	5.8%	practiced	d Mix	æd	10.1%	experience	Mixed	1.4			Off-season	2.9%
Ν	NCR	1.6%	-					Mix	1.4%	_	No Compe		33.3%		NCR	34.8	3%	_	Non- Competitive	56.5%
							1	NCR	7.3%	-	NC	CR	14.5%					_	NCR	24.6%
				Table 3. F	lyometric ju		g prescrip													
					etric jump tra	0.	,	1	U	U										
	Unst	oft stable	17.3% 1.4%		Plyometric ju Reported No reported	97.1% 2.9%		Adde Replac	ed ced	34.8% 11.6%		Yes No	17.4% 75.4%			79.7% 20.3%		2	day/week days/week	1.4% 55.1%
Surface	Unst Mach	table hines parquet	1.4% 2.9%	Table 3. F	Reported	97.1%	g prescrip Habitual training	Adde	ed ced vious ing	34.8% 11.6%	Combined?						Frequenc	2 / 3		

Table 2. Partici	pant characteristics	included	in eligible articles.

Surface: type of surface on which training intervention were performed; dose: studies that reported total dose used in their training intervention (could be reported as foot contacts per leg, number of jumps, time, velocity, strength, etc.); habitual training: studies that reported if intervention period was added or replaced by their usual training; combined?: studies in which PJT was combined with another type of training; duration: intervention duration; frequency: total number of training used per week during training interventions; intensity: PJT training intensity reported; progressive overload: overload followed during PJT intervention period; tapering: reduction of any training variables previous post-tests; rest/sets: rest between sets during PJT exercises; rest/sets: rest between PJT training sessions; NCR: not clearly reported among eligible articles.

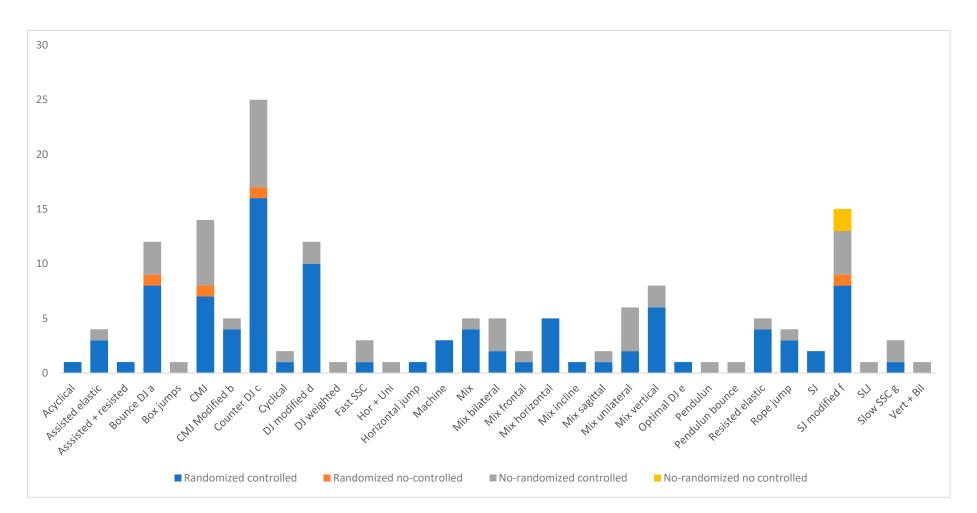


Figure 3. PJT exercise as an independent prescription variable. Bounce DJ a: focus on reduced foot–ground time contact; CMJ Modified b: refrain from moving specific joints (e.g., no arm movements, no knee flexing, etc.) or perform de-loaded or loaded; Counter DJ c: focus on maximizing jump height. (studies in which instructions were to minimize ground contact time and maximize height were included as Counter DJ); DJ modified d: focus on specific joints (e.g., ankle, knee, or hip) or in the following jump (e.g., horizontal or vertical); Optimal DJ e: height that elicited the highest ratio of jump height to contact time; SJ modified f: reduce the joint range of movement or loaded SJ (e.g., only concentric loaded, only eccentric loaded, or both); Slow SSC g: slow or suprime SSC.

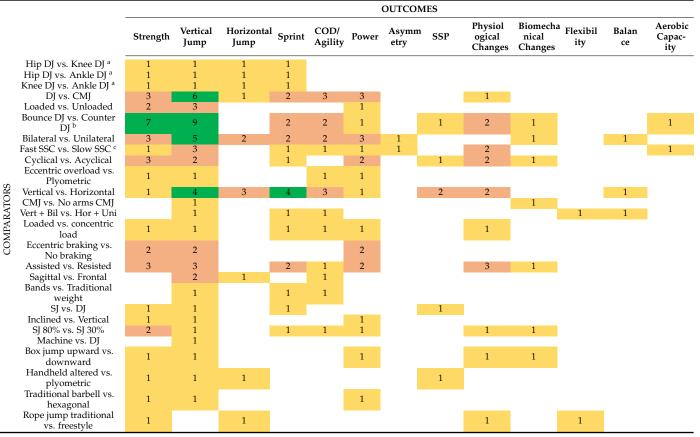


Table 4. Evidence-gap map of HPC adaptations related to the type of PJT exercise.

Yellow: one article; Orange: two-three articles; Green: four or more articles; White: no article available; ^a Participants were asked to focus on specific joints; ^b Denotes that studies either compared different DJ heights (e.g., individualized vs fixed), or different DJ technique (e.g., bounce jump [i.e., focus on reduced foot-ground time contact] vs counter jump [focus on jump height]); ^c Denotes that studies compared fast vs slow SSC jump exercises using different approaches (e.g., participants were asked to focus on reduce joint range of movement vs increase joint range of movement; participants were asked to focus on reduce foot-ground time contact vs focus on increase jump height). CMJ: countermovement jump; DJ: drop jump; HPC: human physical capabilities; PJT: plyometric jump training; SJ: squat jump; SSC: stretch-shortening cycle; SSP: sport-specific performance.

Regarding unilateral vs. bilateral jump comparators on vertical jump performance, unilateral jumps are superior to bilateral jumps in three of five studies that evaluated this [69,91,103]; in the other two, the group that mixed both types was better in one [108], and in the other, there were differences between groups [118].

Vertical jump performance was similar in vertical vs. horizontal jump in three studies [26,83,92], while one favored the vertical jump group [114]. Four studies measured sprint performance; one favored the horizontal training group [124], another a group that mixed both types of exercises [26], and the final two found no differences [92,113].

5. Discussion

This scoping review with EGM aimed to summarize the latest scientific literature related to HPC adaptations (e.g., jumping) to PJT, focusing on the role of the type of PJT exercise as an independent prescription variable, using a systematic scoping review approach. The main results comprehensively characterize the leading HPC regarding PJT exercises. The following paragraphs discuss the identified gaps and future directions for the PJT type of exercise research regarding HPC.

5.1. General Characteristics

From the 69 eligible articles that included a minimum of two experimental groups to perform different types of PJT, 38.5% needed to be more clearly described, meaning

that their findings could not be leveraged for putting into practice or being reproduced by scientists with better methodologies. An insufficiently described study implies the omission of treatment descriptors, such as training duration, frequency, intensity, etc. Thus, 61.5% of the studies included in this review demonstrated a high description quality, and their findings are the line to follow in future research. However, in terms of the results, only 50.7% of the studies included reported at least one dependent variable mean change between pre- and post-intervention. Also, given the growing consensus concerning the importance of effect sizes in intervention studies, it is relevant to include this measure [130]. Regrettably, only 23.2% of studies reported this measure clearly, and these values were often presented in graphical form or not registered. Although most of the included studies had well-described methodologies, investigators should try to isolate as many conditions as possible for performing the types of jumps described. For example, a study to compare horizontal vs. vertical jumps in basketball players is usually contaminated by the sport practiced, basketball, which involves many vertical jumps in both training groups. Thus, including an active control group and another passive control group could be interesting. A crossover design could be an optimal alternative when using a control group is not possible due to a small sample size or other reasons. However, this may be a suboptimal approach for athletes physically maturing fast [131].

5.2. Characteristics of Participants and General Critical Elements of Plyometric Jump Training

Another scoping review that involved all PJT studies identified as a shortcoming the poor number of studies conducted with females (only 22%) [4]. Only 24.6% included <18 years old samples; this indicated a gap in the literature in studies that compare different types of jumps in youth participants. This gap has been previously reported among PJT and resistance training studies [3,132]. It is known that biological age influences adaptations to PJT interventions [133]. However, only a few consider the maturation phase using tools like the Tanner scale. At the same time, the oldest group reported was 39 years old; this indicates a big literature gap comparing jump types on older adults. Strength and conditioning professionals need to know much more about the jump exercise selection for a good training prescription for older adults in terms of HPC. Regarding anthropometric measures, all subjects were healthy and within usual standards; no studies were carried out with overweight participants. Thus, despite PJT improving motor performance in obese young boys and metabolic abnormalities in obese females [134,135], the current literature does not present data about the type of jumps in this population.

Similar to the scoping review results that include all PJT studies [3], only 14.5% of the articles included were conducted with high-level participants. Although PJT seems effective in improving athlete performance [136], the lack of a high-level sample could be due to professional trainers' refusal to modify training sessions or transfer data to others. In addition, previous experience with PJT in the sample (only 20.3% of studies included) could impact the training adaptation and deliver lower benefits due to the high requirements of training that need experienced athletes. Subjects without previous experience improve their performance more quickly due to the new stimuli demanded, which could be better for obtaining significant results. Most participants involved in a competitive season participated in studies during the in-season or pre-season (30.4%); only 2.3% were carried out during the off-season, despite the benefits of implementing PJT during this period for eliciting strength and power gains [80]. That could be due to the difficulty of recruiting and monitoring enough participants during this period. However, although in-season implementation of PJT could interfere more with regular training, its application could reduce the risk of injuries, especially among youth athletes [137]. Strength and conditioning coaches can monitor their athletes more precisely during in-season and pre-season periods than during the off-season, which could explain the difference in these results.

To show the specific effect of one type of jump over another, isolating one unique exercise is the better choice. A total of 66.25% of the groups included in this review

performed one unique exercise per training group; this is an excellent scientific strategy to observe the effect of one type of jump vs. another. Nevertheless, on rare occasions, athletes or casual physical activity users use only one exercise in their exercise programs. Thus, for strength and conditioning professionals, studies and training groups that perform more than one different jump of the same type could be more helpful for their work. For example, a study that compares various vertical jumps vs. various horizontal jumps could be more representative of the training programs than one that only compares one vertical jump vs. one horizontal jump [92]. Another essential tip to better assess different types of jumps is to report if the study training methodology was added to or replaced the regular training of the participants [138,139]. However, 36% of studies do not report this, and 35% added the study training methodology to participants' regular training, which could make the improvements ascribed to the PJT more questionable. Relatedly, 17.4% of the included studies reported that the PJT training was added to another training method as part of an intervention (resistance training, volleyball, physical education classes, or sprinting). Therefore, researchers should consider these methodological limitations to draw accurate conclusions. Regarding HPC, asymmetries, flexibility, and aerobic capacity were the most significant gaps regarding PJT exercise type, with only two comparators for each of these HPC, followed by balance with three comparators.

5.3. The Type of PJT Exercise as an Independent Prescription Variable

The type of PJT exercise prescription was grouped into 33 different groups to show this analysis. This aggregation was created to show researchers the most studied PJT exercises and the primary characteristics of their studies. For example, the modified CMJ group included CMJs that refrain from moving specific joints (e.g., no arm movements, no knee flexing, etc.) or were performed de-loaded or loaded. In this sense, counter DJ was the most analyzed exercise included in 25 groups. The literature shows a robust analysis of this exercise, with 16 of 25 groups analyzed presented randomized controlled trials. However, from a practical perspective, to optimize HPC, isolating only one type of jump is not the best choice [26]. Figure 3 shows a quick view of the literature PJT exercises analyzed and the robustness of the evidence. The longer the column, the more researched the type of jump is, and the darker the column, the higher the quality of the evidence. One group was found in the literature that uniquely used a mix of horizontal, unilateral exercises or a mix of vertical, bilateral. In addition, researchers could consider other types of exercises that still need to be explored, e.g., acyclical unilateral or loaded unilateral exercises.

5.4. Comparisons of Plyometric Jump Training Exercises on Selected Outcomes of Human Physical Capabilities

Table 4 shows an EGM comparing PJT exercise types and outcomes measured in terms of HPC. Blank squares represent comparisons that have yet to be studied. For example, CMJ vs. arms-restricted CMJ; the literature does not show us anything about strength, horizontal jump, sprint, COD, power, asymmetries, SSP, physiological changes, flexibility, balance, and aerobic capacity HPC data in this comparison of exercise type.

Literature studies that showed more than four comparators on the same HPC were analyzed for vertical jump performance, comparing DJ vs. CMJ; in four studies, no differences in performance between the type of jumps were found. In these four studies, the measure used to assess vertical jump performance was CMJ; however, in two, the group trained with CMJ exercised in the sand [105,106]. It is important to consider the surface type because it is a determinant that induces specific adaptations [139]. The study which favored the CMJ group involved female volleyball players and measured specific jumps in volleyball. The authors reported that the advantage of this type of jump was due to slower SSC characteristics and seemed more sport-specific [110]. However, in a study that involved subjects not involved in competitive sports or recreational activities involving jumps, the DJ seemed more effective than CMJ in improving vertical jump in DJ, CMJ, and CMJ and DJ [77]. Thus, subjects that usually were not involved in fast SSC activities could

be more sensitive to this type of stimulus than to slow SSC activities. Regarding bounce and counter DJ, seven studies did not show differences in favor of the jump-measuring of DJ or CMJ height [70,79,87,98,107,121,129]. However, one study included a group with no fixed DJ height and individualized each subject to their maximum RSI; these groups performed better than groups with fixed box height [107]. Another study, which included a box height a bit higher than optimal box height but performed these jumps with loads, showed similar improvements in the group with optimal box height and better vertical jump performance to those using less than optimal box height [116]. In contrast, a study carried out by Marshall and Moran et al. [95] compared purely bounce vs. counter DJ jumps with the same height of box but changing the instructions to participants (e.g., jumping more quickly vs. jumps at maximum height) and they discovered that counter DJ was more effective than bounce DJ at enhancing CMJ height. Unilateral jumps seem to be more sensible for improving vertical jump performance than bilateral jumps [69,91,103]. However, a study that mixed both types of jump showed better performance, so a combination seems more advantageous [108]. The study carried out by Makaruk et al. [91] suggested that unilateral exercises produce better jumping performance in a shorter period compared to bilateral exercises. However, achieved performance gains last longer after bilateral PJT. So, these conclusions could be used by strength and conditioning coaches depending on their goals and the need for short or extended periods. The orientation of jumps, vertical vs. horizontal, is indifferent in improving CMJ height [26,83,92], and a combination of the two seems to be advantageous [26]. In the only study that assessed DJ height as a vertical jump parameter, vertical jumps proved better than horizontal jumps [114]. So, in addition to specifying the direction of jumps, the characteristics of fast or slow SSC could be better specified to induce adaptations.

To assess the strength outcome, the only comparator with enough studies was bounce vs. counter DJ. However, no differences were shown in tests involving 1RM leg press, 1RM knee extension, MVC, etc., [68,79,87,98,116,129]. The exception was a study that included a group that used optimal RSI box height vs. fixed, which proved better for improving 5RM squat [107]. So, again individualization could be key to prescribing PJT. To assess sprint outcome, the only comparator with enough studies was vertical vs. horizontal. Once again, only the study that mixed a group with both types of jumps showed advantages [26], so individualized and mixed different kinds of hops with different characteristics may suppose better stimuli.

Aerobic capacity, flexibility, and asymmetries are the outcomes that have received minimal attention from researchers, with only two studies conducted for each. Similarly, balance has been a considered outcome in only three studies. However, the dynamic nature of plyometrics requires increased oxygen uptake and energy utilization, which may contribute to some extent to improving aerobic capacity [140]. Plyometric exercises often involve stretching and lengthening muscles before the explosive contraction phase. The repeated stretching and loading of muscles during plyometric movements could improve flexibility [141]. Plyometric training challenges the neuromuscular system and requires athletes to control their body movements in various planes of motion. This constant demand for stability and coordination during plyometric exercises can improve balance and proprioception (awareness of body position in space). Plyometric exercises often involve bilateral movements, which can help address asymmetries by promoting equal strength and coordination on both sides of the body.

6. Limitations

Despite the comprehensive nature of this systematic scoping review, which encompassed numerous articles comparing various PJT exercises, it is essential to acknowledge certain inherent limitations. The limited data analysis: this review did not conduct statistical analyses or meta-analyses on the results of individual articles. Consequently, the assessment of the performance and health impacts associated with each type of jump will be addressed in future research endeavors. The lack of a specific research question: this scoping review adopted a broad approach and did not center on specific research questions. However, these aims were successfully achieved given that the objective was to identify gaps in the literature, highlight areas for future research, and provide a comprehensive overview of PJT exercises.

7. Conclusions

Exploring the literature gaps on HPC adaptations through PJT exercises reveals the need for comprehensive, high-quality research across various domains (see Table 2 and Figure 3). Notably, the vertical jump is the most extensively investigated aspect of HPC, with an impressive 54 comparative studies, followed by strength with 38 studies. Conversely, outcomes in terms of aerobic capacity, flexibility, and asymmetries have received minimal attention from researchers, with only two studies conducted for each. Similarly, balance was a considered outcome in only three studies. Notably, a handful of PJT exercise comparisons have received considerable attention, with four or more studies conducted. These include DJ vs. CMJ (focused on strength), bounce DJ vs. counter DJ (focused on strength and vertical jump), bilateral jumps vs. vertical jumps (focused on vertical jump), and vertical jumps vs. horizontal jumps (assessing vertical jump and sprint performance). Yet, the breadth of unexplored territory in this field remains substantial, urging researchers to illuminate and deepen our understanding of PJT exercises in the context of HPC. As the authors of this systematic scoping review, we offer this work as a guiding resource for future investigations in sports sciences, intended to bridge the identified literature gaps. Moreover, researchers will find it invaluable in determining gaps in PJT exercise selection, providing a roadmap for future innovative research endeavors.

Supplementary Materials: The article contains all of the data produced or analyzed during this investigation as table(s), figure(s), and/or electronic supplemental material(s). Any further data requirements may be directed to the authors upon a reasonable request.

Author Contributions: The idea for the article was developed by R.R.-C. and E.D.B. and R.R.-C. designed it. The data collection, analysis, and/or interpretation for the literature search was carried out by R.R.-C., R.K.T. and E.D.B.; E.D.B., R.K.T., F.V.-F., I.G.-A., A.S.-G., J.F.-L. and R.R.-C. contributed to the writing or critically revised it. All of the authors have read, approved, and agreed to be personally responsible for their contributions to the work as well as to ensure that any concerns about the accuracy or integrity of any part of the work, even those in which they were not personally involved, are duly investigated, addressed, and the resolution documented in the literature. All authors have read and agreed to the published version of the manuscript.

Funding: Tecnologico de Monterrey, Escuela de Medicina y Ciencias de la Salud, Campus Chihuahua.

Institutional Review Board Statement: Not applicable.

Informed Consent Statement: Not applicable.

Data Availability Statement: The article contains all of the data produced or analyzed during this investigation as table(s), figure(s), and/or electronic supplemental material(s). Any further data requirements may be directed to the authors upon a reasonable request.

Conflicts of Interest: The authors declare no conflict of interest.

Glossary

Abbr	eviations in alphabetical order:
BM	body mass.
BMD	bone mass density.
CMJ	countermovement jump.
COD	change of direction.
CODS	change of direction speed.
DJ	drop jump.
Dur	duration of plyometric jump training (weeks)
EGM	evidence-gap map.
EMG	electromyography.
FCPL	foot contacts per leg.
Freq	frequency of plyometric jump training (sessions per week).
GCT	ground contact time.
HPC	human physical capabilities.
MIF	maximal isometric force.
NA	not applicable.
NCR	not clearly reported.
NR	not reported.
PE	physical education.
PICOS	participants, intervention, comparators, outcomes, and study design.
PJT	plyometric jump training.
PRISMA	preferred reporting items for systematic reviews and meta-analyses.
RFD	rate force development.
RM	maximum repetition.
RSA	repeated sprint ability.
RSI	reactive strength index.
RT	resistance training.
SEBT	star excursion balance test.
SJ	squat jump.
SLJ	standing long jump.
SSC	stretch-shortening cycle.

SSP sport-specific performance.

References

- Krzysztofik, M.; Wilk, M.; Wojdała, G.; Gołaś, A. Maximizing Muscle Hypertrophy: A Systematic Review of Advanced Resistance Training Techniques and Methods. Int. J. Environ. Res. Public Health 2019, 16, 4897.
- 2. Foran, B. High-Performance Sports Conditioning; Human Kinetics: Champain, IL, USA, 2001.
- Ramirez-Campillo, R.; Álvarez, C.; García-Hermoso, A.; Ramírez-Vélez, R.; Gentil, P.; Asadi, A.; Chaabene, H.; Moran, J.; Meylan, C.; García-De-Alcaraz, A.; et al. Methodological Characteristics and Future Directions for Plyometric Jump Training Research: A Scoping Review. *Sports Med.* 2018, 48, 1059–1081. [PubMed]
- Ramirez-Campillo, R.; Moran, J.; Chaabene, H.; Granacher, U.; Behm, D.G.; Garcia-Hermoso, A.; Izquierdo, M. Methodological characteristics and future directions for plyometric jump training research: A scoping review update. *Scand. J. Med. Sci. Sports* 2020, 30, 983–997. [PubMed]
- 5. Suchomel, T.J.; Taber, C.B.; Sole, C.J.; Stone, M.H. Force-time differences between ballistic and non-ballistic half-squats. *Sports* **2018**, *6*, 79.
- 6. Cormie, P.; McGuigan, M.R.; Newton, R.U. Developing maximal neuromuscular power: Part 2—Training considerations for improving maximal power production. *Sports Med.* **2011**, *41*, 125–146. [PubMed]
- Ramirez-Campillo, R.; Alvarez, C.; García-Pinillos, F.; Gentil, P.; Moran, J.; Pereira, L.A.; Loturco, I. Effects of plyometric training on physical performance of young Male soccer players: Potential effects of different drop jump heights. *Pediatr. Exerc. Sci.* 2019, 31, 306–313.
- 8. Loturco, I.; Pereira, L.A.; Kobal, R.; Zanetti, V.; Kitamura, K.; Abad, C.C.C.; Nakamura, F.Y. Transference effect of vertical and horizontal plyometrics on sprint performance of high-level U-20 soccer players. *J. Sports Sci.* **2015**, *33*, 2182–2191.
- 9. Loturco, I.; Tricoli, V.; Roschel, H.; Nakamura, F.Y.; Abad, C.C.C.; Kobal, R.; Gil, S.; González-Badillo, J.J. Transference of traditional versus complex strength and power training to sprint performance. *J. Hum. Kinet.* **2014**, *41*, 265.
- 10. Chu, D.; Myer, G. Anatomy and Physiology of Plyometrics; Human Kinetics: Champaign, IL, USA, 2013; pp. 13–14.
- 11. Gentil, P.; Ramirez-Campillo, R.; Souza, D. Resistance training in face of the coronavirus outbreak: Time to think outside the box. *Front. Physiol.* **2020**, *11*, 859.

- 12. Ward, P.; Hodges, N.J.; Starkes, J.L.; Williams, M.A. The road to excellence: Deliberate practice and the development of expertise. *High Abil. Stud.* **2007**, *18*, 119–153.
- Hewett, T.E.; Myer, G.D. Reducing knee and anterior cruciate ligament injuries among female athletes—A systematic review of neuromuscular training interventions. J. Knee Surg. 2005, 18, 82–88. [PubMed]
- Yuill, E.A.; Pajaczkowski, J.A.; Howitt, S.D. Conservative care of sports hernias within soccer players: A case series. J. Bodyw. Mov. Ther. 2012, 16, 540–548. [PubMed]
- 15. Flanagan, E.P.; Comyns, T.M. The use of contact time and the reactive strength index to optimize fast stretch-shortening cycle training. *Strength Cond. J.* **2008**, *30*, 32–38.
- 16. Michailidis, Y.; Venegas, P.; Metaxas, T. Effects of Combined Horizontal Plyometric and Change of Direction Training on Anaerobic Parameters in Youth Soccer Players. *Sports* 2023, *11*, 27. [PubMed]
- 17. Lloyd, R.S.; Oliver, J.L.; Hughes, M.G.; Williams, C.A. The effects of 4-weeks of plyometric training on reactive strength index and leg stiffness in male youths. *J. Strength Cond. Res.* **2012**, *26*, 2812–2819. [PubMed]
- 18. Cappa, D.F.; Behm, D.G. Neuromuscular characteristics of drop and hurdle jumps with different types of landings. *J. Strength Cond. Res.* **2013**, *27*, 3011–3020.
- Ebben, W.P.; Fauth, M.L.; Garceau, L.R.; Petushek, E.J. Kinetic quantification of plyometric exercise intensity. J. Strength Cond. Res. 2011, 25, 3288–3298.
- Pedley, J.S.; Lloyd, R.S.; Read, P.; Moore, I.S.; Oliver, J.L. Drop jump: A technical model for scientific application. *Strength Cond. J.* 2017, 39, 36–44.
- Dos' Santos, T.; McBurnie, A.; Thomas, C.; Comfort, P.; Jones, P.A. Biomechanical determinants of the modified and traditional 505 change of direction speed test. *J. Strength Cond. Res.* 2020, 34, 1285–1296.
- 22. Komi, P.V. Stretch-shortening cycle. *Strength Power Sport* 2003, *3*, 184–202.
- Radnor, J.M.; Oliver, J.L.; Waugh, C.M.; Myer, G.D.; Moore, I.S.; Lloyd, R.S. The influence of growth and maturation on stretch-shortening cycle function in youth. Sports Med. 2018, 48, 57–71.
- 24. Taube, W.; Leukel, C.; Gollhofer, A. How neurons make us jump: The neural control of stretch-shortening cycle movements. *Exerc. Sport Sci. Rev.* **2012**, *40*, 106–115.
- Jiménez-Reyes, P.; Samozino, P.; Brughelli, M.; Morin, J.-B. Effectiveness of an individualized training based on force-velocity profiling during jumping. *Front. Physiol.* 2017, 7, 677. [PubMed]
- Ramírez-Campillo, R.; Gallardo, F.; Henriquez-Olguín, C.; Meylan, C.M.; Martínez, C.; Álvarez, C.; Caniuqueo, A.; Cadore, E.L.; Izquierdo, M. Effect of vertical, horizontal, and combined plyometric training on explosive, balance, and endurance performance of young soccer players. J. Strength Cond. Res. 2015, 29, 1784–1795. [PubMed]
- Bouguezzi, R.; Chaabene, H.; Negra, Y.; Moran, J.; Sammoud, S.; Ramirez-Campillo, R.; Granacher, U.; Hachana, Y. Effects of jump exercises with and without stretch-shortening cycle actions on components of physical fitness in prepubertal male soccer players. *Sport Sci. Health* 2020, *16*, 297–304.
- 28. Bobbert, M.F. Drop jumping as a training method for jumping ability. Sports Med. 1990, 9, 7–22.
- Bobbert, M.F.; Huijing, P.A.; Schenau, G.J.V.I. Drop jumping. I. The influence of jumping technique on the biomechanics of jumping. *Med. Sci. Sports Exerc.* 1987, 19, 332–338.
- 30. Bobbert, M.F.; Huijing, P.A.; Van Ingen Schenau, G.J. Drop jumping. II. The influence of dropping height on the biomechanics of drop jumping. *Med. Sci. Sports Exerc.* **1987**, *19*, 339–346. [PubMed]
- 31. Chu, D.A. Jumping into Plyometrics; Human Kinetics: Champaign, IL, USA, 1998.
- 32. Kraemer, W.; Comstock, B.; Clark, J.; Dunn-Lewis, C.; Hoffman, J. NSCA's Guide to Program Design; Human Kinetics: Champain, IL, USA, 2012; pp. 10–26.
- 33. Barrio, E.D.; Alvarez, C.; Thapa, R.K.; Ramachandran, A.K.; Singh, U.; Ramirez-Campillo, R. Jump Rope Training for Health and Fitness in School-age Participants: Secondary Analyses from a Systematic Review. *Int. J. Kinesiol. Sports Sci.* 2023, *11*, 27–41.
- 34. Ebben, W.P. Practical guidelines for plyometric intensity. NSCA's Perform. Train. J. 2007, 6, 12–16.
- Abt, G.; Boreham, C.; Davison, G.; Jackson, R.; Nevill, A.; Wallace, E.; Williams, M. Power, precision, and sample size estimation in sport and exercise science research. J. Sports Sci. 2020, 38, 1933–1935.
- Meylan, C.M.; Cronin, J.B.; Oliver, J.L.; Hughes, M.G.; Manson, S. An evidence-based model of power development in youth soccer. Int. J. Sports Sci. Coach. 2014, 9, 1241–1264.
- 37. Tack, C. Evidence-based guidelines for strength and conditioning in mixed martial arts. Strength Cond. J. 2013, 35, 79–92.
- 38. Murad, M.H.; Asi, N.; Alsawas, M.; Alahdab, F. New evidence pyramid. BMJ Evid.-Based Med. 2016, 21, 125–127.
- Ramirez-Campillo, R.R.; Castillo, D.; Raya, J.; Jason, G. Effects of Plyometric Jump Training on Jump and Sprint Performance in Young Male Soccer Players: A Systematic Review and Meta-analysis. *Sports Med.* 2020, 50, 2125–2143. [PubMed]
- Ramirez-Campillo, R.; Sanchez-Sanchez, J.; Romero-Moraleda, B.; Yanci, J.; García-Hermoso, A.; Manuel Clemente, F. Effects of plyometric jump training in female soccer player's vertical jump height: A systematic review with meta-analysis. *J. Sports Sci.* 2020, *38*, 1475–1487. [PubMed]
- 41. Rao, G.; Lopez-Jimenez, F.; Boyd, J.; D'Amico, F.; Durant, N.H.; Hlatky, M.A.; Howard, G.; Kirley, K.; Masi, C.; Powell-Wiley, T.M.; et al. Methodological standards for meta-analyses and qualitative systematic reviews of cardiac prevention and treatment studies: A scientific statement from the American Heart Association. *Circulation* 2017, 136, e172–e194. [PubMed]

- 42. Gentil, P.; Arruda, A.; Souza, D.; Giessing, J.; Paoli, A.; Fisher, J.; Steele, J. Is there any practical application of meta-analytical results in strength training? *Front. Physiol.* **2017**, *8*, 1.
- 43. Doleman, B.; Williams, J.P.; Lund, J. Why most published meta-analysis findings are false. Tech. Coloproctol. 2019, 23, 925–928.
- Tricco, A.C.; Lillie, E.; Zarin, W.; O'Brien, K.K.; Colquhoun, H.; Levac, D.; Moher, D.; Peters, M.D.; Horsley, T.; Weeks, L.; et al. PRISMA extension for scoping reviews (PRISMA-ScR): Checklist and explanation. *Ann. Intern. Med.* 2018, 169, 467–473. [PubMed]
- 45. Peters, M.D.; Godfrey, C.; McInerney, P.; Khalil, H.; Larsen, P.; Marnie, C.; Pollock, D.; Tricco, A.C.; Munn, Z. Best practice guidance and reporting items for the development of scoping review protocols. *JBI Evid. Synth.* **2022**, *20*, 953–968.
- 46. Schuller-Martínez, B.; Meza, N.; Pérez-Bracchiglione, J.; Franco, J.V.A.; Loezar, C.; Madrid, E. Graphical representation of the body of the evidence: The essentials for understanding the evidence gap map approach. *Medwave* **2021**, *21*, e8164. [CrossRef] [PubMed]
- 47. Snilstveit, B.; Vojtkova, M.; Bhavsar, A.; Stevenson, J.; Gaarder, M. Evidence & Gap Maps: A tool for promoting evidence informed policy and strategic research agendas. *J. Clin. Epidemiol.* **2016**, *79*, 120–129.
- 48. Miake-Lye, I.M.; Hempel, S.; Shanman, R.; Shekelle, P.G. What is an evidence map? A systematic review of published evidence maps and their definitions, methods, and products. *Syst. Rev.* **2016**, *5*, 28.
- 49. Tayfur, A.; Haque, A.; Salles, J.I.; Malliaras, P.; Screen, H.; Morrissey, D. Are landing patterns in jumping athletes associated with patellar tendinopathy? A systematic review with evidence gap map and meta-analysis. *Sports Med.* **2022**, *52*, 123–137.
- 50. Budarick, A.R.; Moyer, R.F. Linking physical activity with clinical, functional, and structural outcomes: An evidence map using the Osteoarthritis Initiative. *Clin. Rheumatol.* **2022**, *41*, 965–975. [PubMed]
- 51. Alsaleh, S.; Murphy, N.; Miller, S.; Morrissey, D.; Lack, S. Local neuromuscular characteristics associated with patellofemoral pain: A systematic review and meta-analysis. *Clin. Biomech.* **2021**, *90*, 105509. [CrossRef] [PubMed]
- 52. Ramirez-Campillo, R.; Moran, J.; Oliver, J.L.; Pedley, J.S.; Lloyd, R.S.; Granacher, U. Programming plyometric-jump training in soccer: A review. *Sports* **2022**, *10*, 94.
- 53. Van Der Vlist, A.C.; Winters, M.; Weir, A.; Ardern, C.L.; Welton, N.J.; Caldwell, D.M.; Verhaar, J.A.N.; de Vos, R.-J. Which treatment is most effective for patients with Achilles tendinopathy? A living systematic review with network meta-analysis of 29 randomised controlled trials. *Br. J. Sports Med.* 2021, 55, 249–256.
- 54. Winters, M.; de Vos, R.-J.; Van Middelkoop, M.; Rathleff, M.S.; Weir, A. Stay alive! What are living systematic reviews and what are their advantages and challenges? *Br. J. Sports Med.* **2021**, *55*, 519–520.
- 55. Elliott, J.H.; Synnot, A.; Turner, T.; Simmonds, M.; Akl, E.A.; McDonald, S.; Salanti, G.; Meerpohl, J.; MacLehose, H.; Hilton, J.; et al. Living systematic review: 1. Introduction—The why, what, when, and how. J. Clin. Epidemiol. 2017, 91, 23–30. [CrossRef]
- 56. Liberati, A.; Altman, D.G.; Tetzlaff, J.; Mulrow, C.; Gøtzsche, P.C.; Ioannidis, J.P.; Clarke, M.; Devereaux, P.J.; Kleijnen, J.; Moher, D. The PRISMA statement for reporting systematic reviews and meta-analyses of studies that evaluate health care interventions: Explanation and elaboration. J. Clin. Epidemiol. 2009, 62, e1-34.
- Page, M.J.; McKenzie, J.E.; Bossuyt, P.M.; Boutron, I.; Hoffmann, T.C.; Mulrow, C.D.; Shamseer, L.; Tetzlaff, J.M.; Akl, E.A.; Brennan, S.E.; et al. Declaración PRISMA 2020: Una guía actualizada para la publicación de revisiones sistemáticas. *Rev. Española Cardiol.* 2021, 74, 790–799. [CrossRef]
- 58. Brooker, J.; Synnot, A.; McDonald, S.; Elliott, J.; Turner, T.; Hodder, R. *Guidance for the Production and Publication of Cochrane Living Systematic Reviews: Cochrane Reviews in Living Mode*; Cochrane Collaboration: London, UK, 2019.
- 59. Vergara-Merino, L.; Verdejo, C.; Carrasco, C.; Vargas-Peirano, M. Living systematic review: New inputs and challenges. *Medwave* **2020**, *20*, e8092. [CrossRef]
- 60. Waffenschmidt, S.; Knelangen, M.; Sieben, W.; Bühn, S.; Pieper, D. Single screening versus conventional double screening for study selection in systematic reviews: A methodological systematic review. *BMC Med. Res. Methodol.* **2019**, *19*, 132. [CrossRef]
- 61. Higgins, J.P.; Thomas, J.; Chandler, J.; Cumpston, M.; Li, T.; Page, M.J. Cochrane Handbook for Systematic Reviews of Interventions; John Wiley & Sons: Hoboken, NJ, USA, 2019.
- 62. Grudniewicz, A.; Moher, D.; Cobey, K.D.; Bryson, G.L.; Cukier, S.; Allen, K.; Ardern, C.; Balcom, L.; Barros, T.; Berger, M.; et al. Predatory journals: No definition, no defence. *Nature* **2019**, *576*, 210–212. [PubMed]
- 63. Rambaud, A.J.; Ardern, C.L.; Thoreux, P.; Regnaux, J.-P.; Edouard, P. Criteria for return to running after anterior cruciate ligament reconstruction: A scoping review. *Br. J. Sports Med.* 2018, 52, 1437–1444. [CrossRef]
- 64. Abass, A.O. Comparative effect of three modes of plyometric training on leg muscle strength of university male students. *Eur. J. Sci. Res.* **2009**, *31*, 577–582.
- 65. Andrew, D.P.; Kovaleski, J.E.; Heitman, R.J.; Robinson, T.L. Effects of Three Modified Plyometric Depth Jumps and Periodized Weight Training on Lower Extremity Power. *Sport J.* **2010**, *13*. Available online: https://thesportjournal.org/article/tag/2001 /page/2/ (accessed on 4 August 2023).
- 66. Asadi, A. Effects of six weeks depth jump and countermovement jump training on agility performance. *Sport Sci.* 2012, *5*, 67–70.
 67. Berger, R.A. Effects of dynamic and static training on vertical jumping ability. *Res. Q. Am. Assoc. Health Phys. Educ. Recreat.* 1963, 34, 419–424. [CrossRef]
- 68. Blakey, J.B.; Southard, D. The combined effects of weight training and plyometrics on dynamic leg strength and leg power. *J. Appl. Sports Sci. Res.* **1987**, *1*, 14–16.

- 69. Bogdanis, G.C.; Tsoukos, A.; Kaloheri, O.; Terzis, G.; Veligekas, P.; Brown, L.E. Comparison between unilateral and bilateral plyometric training on single-and double-leg jumping performance and strength. *J. Strength Cond. Res.* **2019**, *33*, 633–640. [CrossRef]
- 70. Byrne, P.J.; Moran, K.; Rankin, P.; Kinsella, S. A comparison of methods used to identify 'optimal'drop height for early phase adaptations in depth jump training. *J. Strength Cond. Res.* **2010**, *24*, 2050–2055. [CrossRef]
- 71. Chottidao, M.; Kuo, C.H.; Tsai, S.C.; Hwang, S.; Lin, J.J.; Tsai, Y.S. A Comparison of Plyometric and Jump Rope Training Programs for Improving Punching Performance in Junior Amateur Boxers. *Front. Bioeng. Biotechnol.* **2022**, *10*, 878527. [CrossRef]
- 72. Clutch, D.; Wilton, M.; McGown, C.; Bryce, G.R. The effect of depth jumps and weight training on leg strength and vertical jump. *Res. Q. Exerc. Sport* **1983**, *54*, 5–10. [CrossRef]
- 73. Cronin, J.; McNAIR, P.E.; Marshall, R. The effects of bungy weight training on muscle function and functional performance. *J. Sports Sci.* 2003, *21*, 59–71. [CrossRef]
- Dello Iacono, A.; Martone, D.; Milic, M.; Padulo, J. Vertical-vs. horizontal-oriented drop jump training: Chronic effects on explosive performances of elite handball players. J. Strength Cond. Res. 2017, 31, 921–931. [CrossRef] [PubMed]
- 75. Earp, J.E.; Newton, R.U.; Cormie, P.; Blazevich, A.J. Inhomogeneous quadriceps femoris hypertrophy in response to strength and power training. *Med. Sci. Sports Exerc.* 2015, 47, 2389–2397. [CrossRef]
- 76. Emamian, A.; Oskouei, A.H.; Azreh, R.; Carroll, K. Effects of Task Constraints on Countermovement Jump Kinematics Following a Short-Term Training. *J. Mot. Learn. Dev.* **2022**, *1*, 257–272. [CrossRef]
- 77. Gehri, D.J.; Ricard, M.D.; Kleiner, D.M.; Kirkendall, D.T. A comparison of plyometric training techniques for improving vertical jump ability and energy production. *J. Strength Cond. Res.* **1998**, *12*, 85–89.
- Gonzalo-Skok, O.; Sánchez-Sabaté, J.; Izquierdo-Lupón, L.; Sáez de Villarreal, E. Influence of force-vector and force application plyometric training in young elite basketball players. *Eur. J. Sport Sci.* 2019, *19*, 305–314. [CrossRef] [PubMed]
- Hawkins, F.J.A. The Comparative Effects on Vertical Jump of Three Different Depth Jump Programs. Ph.D. Dissertation, University of British Columbia, Vancouver, BC, Canada, 1978.
- 80. Hoffman, J.R.; Ratamess, N.A.; Cooper, J.J.; Kang, J.; Chilakos, A.; Faigenbaum, A.D. Comparison of loaded and unloaded jump squat training on strength/power performance in college football players. *J. Strength Cond. Res.* **2005**, *19*, 810–815. [PubMed]
- 81. Holcomb, W.R.; Lander, J.E.; Rutland, R.M.; Wilson, G.D. The effectiveness of a modified plyometric program on power and the vertical jump. *J. Strength Cond. Res.* **1996**, *10*, 89–92.
- 82. Hori, N.; Newton, R.U.; Kawamori, N.; McGuigan, M.R.; Andrews, W.A.; Chapman, D.W.; Nosaka, K. Comparison of weighted jump squat training with and without eccentric braking. *J. Strength Cond. Res.* **2008**, *22*, 54–65. [CrossRef] [PubMed]
- 83. Hortobagyi, T.; Havasi, J.; Varga, Z. Comparison of 2 stretch-shorten exercise programs in 13-year-old boys-nonspecific training effects. *J. Hum. Mov. Stud.* **1990**, *18*, 177–188.
- 84. Khodaei, K.; Mohammadi, A.; Badri, N. A comparison of assisted, resisted, and common plyometric training modes to enhance sprint and agility performance. *J. Sports Med. Phys. Fit.* **2017**, *57*, 1237–1244. [CrossRef]
- 85. King, J.A.; Cipriani, D.J. Comparing preseason frontal and sagittal plane plyometric programs on vertical jump height in high-school basketball players. *J. Strength Cond. Res.* **2010**, *24*, 2109–2114. [CrossRef]
- Kusuma, A.I.; Setijono, H.; Mintarto, E.; Indra, A.; Setijono, H. Effects of Jump Rope and High Jump Training with 1:1 Intervals on Increasing Vo2 Max and Anaerobic Threshold. *Int. J. Innov.* 2020, 12, 14.
- 87. Laurent, C.; Baudry, S.; Duchateau, J. Comparison of plyometric training with two different jumping techniques on achilles tendon properties and jump performances. *J. Strength Cond. Res.* **2020**, *34*, 1503–1510. [CrossRef] [PubMed]
- Loturco, I.; Pereira, L.A.; Reis, V.P.; Zanetti, V.; Bishop, C.; McGuigan, M. Traditional free-weight vs. variable resistance training applied to elite young soccer players during a short preseason: Effects on strength, speed, and power performance. *J. Strength Cond. Res.* 2020, *36*, 3432–3439. [CrossRef] [PubMed]
- 89. Machado, A.F.; De Castro, J.B.P.; Bocalini, D.S.; Junior, A.J.F.; Nunes, R.D.A.M.; Vale, R.G.D.S. Effects of plyometric training on the performance of 5-km road runners. *J. Phys. Educ. Sport* **2019**, *19*, 691–695.
- Makaruk, H.; Czaplicki, A.; Sacewicz, T.; Sadowski, J. The effects of single versus repeated plyometrics on landing biomechanics and jumping performance in men. *Biol. Sport* 2014, *31*, 9–14.
- 91. Makaruk, H.; Winchester, J.B.; Sadowski, J.; Czaplicki, A.; Sacewicz, T. Effects of unilateral and bilateral plyometric training on power and jumping ability in women. *J. Strength Cond. Res.* **2011**, *25*, 3311–3318. [CrossRef] [PubMed]
- 92. Manouras, N.; Papanikolaou, Z.; Karatrantou, K.; Kouvarakis, P.; Gerodimos, V. The efficacy of vertical vs. horizontal plyometric training on speed, jumping performance and agility in soccer players. *Int. J. Sports Sci. Coach.* **2016**, *11*, 702–709.
- 93. Markovic, S.; Mirkov, D.M.; Knezevic, O.M.; Jaric, S. Jump training with different loads: Effects on jumping performance and power output. *Eur. J. Appl. Physiol.* **2013**, *113*, 2511–2521. [CrossRef]
- 94. Markovic, G.; Vuk, S.; Jaric, S. Effects of jump training with negative versus positive loading on jumping mechanics. *Int. J. Sports Med.* **2011**, *32*, 365–372. [CrossRef]
- 95. Marshall, B.M.; Moran, K.A. Which drop jump technique is most effective at enhancing countermovement jump ability, "countermovement" drop jump or "bounce" drop jump? J. Sports Sci. 2013, 31, 1368–1374. [CrossRef] [PubMed]
- 96. Mastalerz, A.; Lutosławska, G.; Urbanik, C. Power training efficiency after single joint and multiple joint exercises. *HUMAN* 2009, 10, 153–157. [CrossRef]

- 97. Masterson, G.L.; Brown, S.P. Effects of weighted rope jump training on power performance tests in collegians. *J. Strength Cond. Res.* **1993**, *7*, 108–114.
- Matavulj, D.; Kukolj, M.; Ugarkovic, D.; Tihanyi, J.; Jaric, S. Effects of pylometric training on jumping performance in junior basketball players. J. Sports Med. Phys. Fit. 2001, 41, 159–164.
- 99. Mazurek, K.; Zmijewski, P.; Makaruk, H.; Mróz, A.; Czajkowska, A.; Witek, K.; Bodasiński, S.; Lipińska, P. Effects of short-term plyometric training on physical performance in male handball players. *J. Hum. Kinet.* **2018**, *63*, 137–148. [CrossRef]
- 100. McBride, J.M.; Triplett-McBride, T.; Davie, A.; Newton, R.U. The effect of heavy-vs. light-load jump squats on the development of strength, power, and speed. *J. Strength Cond. Res.* **2002**, *16*, 75–82. [PubMed]
- 101. McClenton, L.S.; Brown, L.E.; Coburn, J.W.; Kersey, R.D. The effect of short-term VertiMax vs. depth jump training on vertical jump performance. *J. Strength Cond. Res.* 2008, 22, 321–325. [CrossRef] [PubMed]
- McCormick, B.T.; Hannon, J.C.; Newton, M.; Shultz, B.; Detling, N.; Young, W.B. The effects of frontal-and sagittal-plane plyometrics on change-of-direction speed and power in adolescent female basketball players. *Int. J. Sports Physiol. Perform.* 2016, 11, 102–107. [CrossRef] [PubMed]
- 103. McCurdy, K.W.; Langford, G.A.; Doscher, M.W.; Wiley, L.P.; Mallard, K.G. The effects of short-term unilateral and bilateral lower-body resistance training on measures of strength and power. *J. Strength Cond. Res.* **2005**, *19*, 9–15.
- 104. McGuigan, M.R.; Sharman, M.J.; Newton, R.U.; Davie, A.J.; Murphy, A.J.; McBride, J.M. Effect of explosive resistance training on titin and myosin heavy chain isoforms in trained subjects. *J. Strength Cond. Res.* **2003**, *17*, 645–651.
- 105. Mirzaei, B.; Asghar Norasteh, A.; Saez de Villarreal, E.; Asadi, A. Effects of six weeks of depth jump vs. countermovement jump training on sand on muscle soreness and performance. *Kinesiology* **2014**, *46*, 97–108.
- Mirzaei, B.; Norasteh, A.A.; Asadi, A. Neuromuscular adaptations to plyometric training: Depth jump vs. countermovement jump on sand. Sport Sci. Health 2013, 9, 145–149. [CrossRef]
- Ramirez-Campillo, R.; Alvarez, C.; García-Pinillos, F.; Sanchez-Sanchez, J.; Yanci, J.; Castillo, D.; Loturco, I.; Chaabene, H.; Moran, J.; Izquierdo, M. Optimal reactive strength index: Is it an accurate variable to optimize plyometric training effects on measures of physical fitness in young soccer players? J. Strength Cond. Res. 2018, 32, 885–893. [CrossRef]
- Ramírez-Campillo, R.; Burgos, C.H.; Henríquez-Olguín, C.; Andrade, D.C.; Martínez, C.; Álvarez, C.; Castro-Sepúlveda, M.; Marques, M.C.; Izquierdo, M. Effect of unilateral, bilateral, and combined plyometric training on explosive and endurance performance of young soccer players. J. Strength Cond. Res. 2015, 29, 1317–1328. [CrossRef]
- Rosas, F.; Ramirez-Campillo, R.; Diaz, D.; Abad-Colil, F.; Martinez-Salazar, C.; Caniuqueo, A.; Cañas-Jamet, R.; Loturco, I.; Nakamura, F.Y.; McKenzie, C.; et al. Jump training in youth soccer players: Effects of haltere type handheld loading. *Int. J. Sports Med.* 2016, 37, 1060–1065. [CrossRef] [PubMed]
- 110. Ruffieux, J.; Wälchli, M.; Kim, K.-M.; Taube, W. Countermovement jump training is more effective than drop jump training in enhancing jump height in non-professional female volleyball players. *Front. Physiol.* **2020**, *11*, 231. [CrossRef]
- Sheppard, J.; Hobson, S.; Barker, M.; Taylor, K.; Chapman, D.; McGuigan, M.; Newton, R. The effect of training with accentuated eccentric load counter-movement jumps on strength and power characteristics of high-performance volleyball players. *Int. J. Sports Sci. Coach.* 2008, *3*, 355–363. [CrossRef]
- 112. Singh, J.; Appleby, B.B.; Lavender, A.P. Effect of plyometric training on speed and change of direction ability in elite field hockey players. *Sports* **2018**, *6*, 144. [CrossRef] [PubMed]
- 113. Singh, D.; Singh, S. Effects of vertical and horizontal plyometric exercises on running speed. *Hum. Mov.* **2013**, *14*, 144–147. [CrossRef]
- 114. Singh, D.; Singh, S. Iinfluence of Exercise Specifity on Depth Jump Performance. Braz. J. Biomotricity 2012, 6, 261–268.
- 115. Singh, D.; Singh, S. Effects of vertical, horizontal, and combination depth jump training on long jump performance. *Biomed. Hum. Kinet.* **2012**, *4*, 107–111. [CrossRef]
- 116. Sotiropoulos, K.; Smilios, I.; Barzouka, K.; Christou, M.; Bogdanis, G.; Douda, H.; Tokmakidis, S.P. Effects of Drop Jump Training from Different Heights and Weight Training on Vertical Jump and Maximum Strength Performance in Female Volleyball Players. J. Strength Cond. Res. 2022, 37, 423–431. [CrossRef] [PubMed]
- Staniszewski, M.; Hammoud, N.; Zybko, P.; Witek, K.; Tkaczyk, J.; Urbanik, C. Effect of concentric vs. eccentric variant of lower limbs plyometric training on biomechanical and biochemical parameters. *Eur. J. Sport Sci.* 2021, 21, 351–358.
- Stern, D.; Gonzalo-Skok, O.; Loturco, I.; Turner, A.; Bishop, C. A comparison of bilateral vs. unilateral-biased strength and power training interventions on measures of physical performance in elite youth soccer players. *J. Strength Cond. Res.* 2020, 34, 2105–2111. [CrossRef]
- Stien, N.; Strate, M.; Andersen, V.; Saeterbakken, A.H. Effects of overspeed or overload plyometric training on jump height and lifting velocity. Sports Med. Int. Open 2020, 4, E32–E38. [CrossRef]
- 120. Strate, M.; Stien, N.; Saeterbakken, A.H.; Andersen, V. The effects of assisted and resisted plyometric training on jump height and sprint performance among physically active females. *Eur. J. Sport Sci.* **2022**, *22*, 1569–1576.
- 121. Taube, W.; Leukel, C.; Lauber, B.; Gollhofer, A. The drop height determines neuromuscular adaptations and changes in jump performance in stretch-shortening cycle training. *Scand. J. Med. Sci. Sports* **2012**, *22*, 671–683.
- 122. Thomas, K.; French, D.; Hayes, P.R. The effect of two plyometric training techniques on muscular power and agility in youth soccer players. *J. Strength Cond. Res.* 2009, 23, 332–335. [CrossRef] [PubMed]

- 123. Trzaskoma, L.; Tihanyi, J.; Trzaskoma, Z. The effect of a short-term combined conditioning training for the development of leg strength and power. *J. Strength Cond. Res.* **2010**, *24*, 2498–2505. [CrossRef]
- Watkins, C.M.; Gill, N.D.; Maunder, E.; Downes, P.; Young, J.D.; McGuigan, M.R.; Storey, A.G. The Effect of Low-Volume Preseason Plyometric Training on Force-Velocity Profiles in Semiprofessional Rugby Union Players. J. Strength Cond. Res. 2021, 35, 604–615. [CrossRef]
- 125. Weakley, J.J.; Till, K.; Read, D.B.; Leduc, C.; Roe, G.A.; Phibbs, P.J.; Darrall-Jones, J.; Jones, B. Jump training in rugby union players: Barbell or hexagonal bar? *J. Strength Cond. Res.* **2021**, *35*, 754–761. [CrossRef]
- 126. Weltin, E.; Gollhofer, A.; Mornieux, G. Effects of perturbation or plyometric training on core control and knee joint loading in women during lateral movements. *Scand. J. Med. Sci. Sports* **2017**, *27*, 299–308. [CrossRef] [PubMed]
- 127. Wilson, G.J.; Newton, R.U.; Murphy, A.J.; Humphries, B.J. The optimal training load for the development of dynamic athletic performance. *Med. Sci. Sports Exerc.* **1993**, *25*, 1279–1286. [PubMed]
- 128. Yang, X.; Lee, J.; Gu, X.; Zhang, X.; Zhang, T. Physical fitness promotion among adolescents: Effects of a jump rope-based physical activity afterschool program. *Children* **2020**, *7*, 95. [CrossRef] [PubMed]
- 129. Young, W.; Wilson, C.; Byrne, C. A comparison of drop jump training methods: Effects on leg extensor strength qualities and jumping performance. *Int. J. Sports Med.* **1999**, *20*, 295–303. [CrossRef] [PubMed]
- 130. Hopkins, W.; Marshall, S.; Batterham, A.; Hanin, J. Progressive statistics for studies in sports medicine and exercise science. *Med. Sci. Sports Exerc.* 2009, *41*, 3. [CrossRef] [PubMed]
- 131. Cumming, S.P.; Lloyd, R.S.; Oliver, J.L.; Eisenmann, J.C.; Malina, R.M. Bio-banding in sport: Applications to competition, talent identification, and strength and conditioning of youth athletes. *Strength Cond. J.* **2017**, *39*, 34–47. [CrossRef]
- 132. Granacher, U.; Lesinski, M.; Büsch, D.; Muehlbauer, T.; Prieske, O.; Puta, C.; Gollhofer, A.; Behm, D.G. Effects of resistance training in youth athletes on muscular fitness and athletic performance: A conceptual model for long-term athlete development. *Front. Physiol.* **2016**, *7*, 164.
- 133. Moran, J.J.; Sandercock, G.R.; Ramírez-Campillo, R.; Meylan, C.M.; Collison, J.A.; Parry, D.A. Age-related variation in male youth athletes' countermovement jump after plyometric training: A meta-analysis of controlled trials. *J. Strength Cond. Res.* **2017**, *31*, 552–565.
- 134. Nobre, G.G.; de Almeida, M.B.; Nobre, I.G.; Dos Santos, F.K.; Brinco, R.A.; Arruda-Lima, T.R.; De-Vasconcelos, K.L.; De-Lima, J.G.; Borba-Neto, M.E.; Damasceno-Rodrigues, E.M.; et al. Twelve weeks of plyometric training improves motor performance of 7-to 9-year-old boys who were overweight/obese: A randomized controlled intervention. *J. Strength Cond. Res.* 2017, 31, 2091–2099. [CrossRef]
- 135. Racil, G.; Zouhal, H.; Elmontassar, W.; Abderrahmane, A.B.; De Sousa, M.V.; Chamari, K.; Amri, M.; Coquart, J.B. Plyometric exercise combined with high-intensity interval training improves metabolic abnormalities in young obese females more so than interval training alone. *Appl. Physiol. Nutr. Metab.* 2016, 41, 103–109. [CrossRef]
- 136. Stojanović, E.; Ristić, V.; McMaster, D.T.; Milanović, Z. Effect of plyometric training on vertical jump performance in female athletes: A systematic review and meta-analysis. *Sports Med.* **2017**, *47*, 975–986. [CrossRef]
- 137. Rössler, R.; Donath, L.; Verhagen, E.; Junge, A.; Schweizer, T.; Faude, O. Exercise-based injury prevention in child and adolescent sport: A systematic review and meta-analysis. *Sports Med.* **2014**, *44*, 1733–1748. [CrossRef]
- 138. Meylan, C.; Malatesta, D. Effects of in-season plyometric training within soccer practice on explosive actions of young players. *J. Strength Cond. Res.* **2009**, *23*, 2605–2613. [CrossRef]
- Ahmadi, M.; Nobari, H.; Ramirez-Campillo, R.; Pérez-Gómez, J.; Ribeiro, A.L.d.A.; Martínez-Rodríguez, A. Effects of plyometric jump training in sand or rigid surface on jump-related biomechanical variables and physical fitness in female volleyball players. *Int. J. Environ. Res. Public Health* 2021, 18, 13093. [CrossRef] [PubMed]
- 140. Ducrocq, G.P.; Hureau, T.J.; Meste, O.; Blain, G.M. Similar cardioventilatory but greater neuromuscular stimuli with interval drop jump than with interval running. *Int. J. Sports Physiol. Perform.* **2020**, *15*, 330–339. [CrossRef] [PubMed]
- 141. Silva, A.F.; Clemente, F.M.; Lima, R.; Nikolaidis, P.T.; Rosemann, T.; Knechtle, B. The effect of plyometric training in volleyball players: A systematic review. *Int. J. Environ. Res. Public Health* **2019**, *16*, 2960. [CrossRef] [PubMed]

Disclaimer/Publisher's Note: The statements, opinions and data contained in all publications are solely those of the individual author(s) and contributor(s) and not of MDPI and/or the editor(s). MDPI and/or the editor(s) disclaim responsibility for any injury to people or property resulting from any ideas, methods, instructions or products referred to in the content.